# AVAILABILITY AND UTILIZATION OF AGROFORESTRY TREES: SOCIO-ECONOMIC PERSPECTIVES IN KESSES AND KAPSERET SUB COUNTIES, UASIN-GISHU COUNTY, KENYA

BY

JULIUS ROTICH

# A THESIS SUBMITTED IN PARTIAL FULFILLMENT OF THE REQUIREMENTS FOR THE DEGREE OF MASTER OF SCIENCE IN AGROFORESTRY, SCHOOL OF NATURAL RESOURCE MANAGEMENT, UNIVERSITY OF ELDORET, KENYA

2016

## DECLARATION

## **Declaration by Candidate**

This Thesis is my original work and has not been submitted for any academic award in any institution and shall not be reproduced in part or full, or in any format without prior written permission from the author and/or University of Eldoret.

Julius Rotich	Signature	.Date
NRM/PGAFR/02/10		

## **Declaration by Supervisors**

This thesis has been submitted with our approval as University supervisors.

Dr. Edward Mengich	Signature			
Kenya Forestry Research Ins	titute (KEFRI)			

Dr. Paul Okelo Odwori	Signature		
School of Economics, Unive	rsity of Eldoret		

Dr. Peter Sirmah	Signature	Date
School of Natural Resource	and Environment Management, University of	Kabianga

## **DEDICATION**

This thesis is dedicated to: The Lord Jesus Christ, My wife Grace, children Derrick and Natasha, parents John and Nelly and innumerable relatives and friends.

#### ACKNOWLEDGEMENT

This study was made possible through the support and guidance of many individuals, family, colleagues, faculty and friends, to all of whom I owe much gratitude.

I am indebted to my Supervisors Dr Edward Mengich, Dr Peter Sirma and Dr Okelo Odwori for their insights and invaluable advice towards the successful completion of the study. I also thank the University of Eldoret Forestry lecturers for their insightful and critical academic modules.

I acknowledge the help of Sub County Agricultural and Forestry Extension officers in Kesses and Kapseret Sub Counties for their willingness to share the study area mapping and geo-referencing, local contacts and secondary data assemblage, and for their assistance in field study logistics. Special mention is made of Miss Betty Koech and Miss Evelyne Andiema for their great help in facilitating farmer interviews. I also wish to thank the many farmers who shared their time, experiences and knowledge during the field survey.

I extend my thanks to Terry Wairimu who assisted in data coding, entry and analysis, and my course mates whose constructive criticism, continuous encouragement and support helped me work hard. May The Almighty God bless you.

#### ABSTRACT

Majority of rural area communities worldwide highly depend on natural resources for their livelihood. Despite the enormous benefits of trees on farms, little is known about the social and economic perspectives that influence their preference, utilization and availability. Therefore, this study focused on the factors influencing the availability and utilization of agroforestry trees in Kesses and Kapseret Sub Counties, Uasin Gishu Kenya. The study utilized the survey design and targeted 233,112 residents of the two two sub counties. A sample of 120 farmers were interviewed using a pretested questionnaire to generate information on demographic trends, tree cover on farms, capacity of local institutions on utilization of trees and socio-economic perspectives on a scale of 1 (strongly disagree) to 5 (strongly agree). Data was analysed descriptive statistics and Pearson Coefficient of Correlation. 71 respondents (62.3%) were female while 43 respondents (37.7%) were male. 10.5% of the respondents had no formal education, while 89.5% had various level of education ranging from adult education to post-secondary education. Only 14.9% had postsecondary education. 27.2% of respondents agreed that the tree cover on farms has been increasing over the years with Eucalyptus grandis being the dominant species at 84.2% present in 96 households, 35.1% agreed that the tree cover had decreased and 37.7% agreed that the tree cover on farms had remained the same. 82.6% of respondents strongly agreed that agroforestry trees generates substitute income for purchased products, 77.5% agreed that agroforestry trees are used for timber and fuel wood while 47.5%, 27.7% and 10% of respondents agreed that agroforestry trees improves soil fertility, increase food security and use agroforestry trees as livestock fodder respectively. Land and tree tenure has a high influence on availability and utilization of agroforestry trees as strongly supported by 100% of respondents followed by farm size at 96.5%, availability of information and training at 80.7%, gender at 79.8%, household security at 74.6%, access to market at 62.3% and lastly level of education and availability of labour supported by 57.9% of respondents. The study also found out that an average land holding in Kesses and Kapseret Sub Counties is 1.5 acres. Availability and utilization showed a positive relationship; (r= .786, n=114, p<0.0001) while availability and socio-economic factors also showed a (r= .877, n=114, p<0.0001). Utilization and socio-economic factors also had a positive relationship (r= .854, n=114, p<0.0001). Put together these results suggests a positive correlation between socio-economic factors influencing agroforestry, availability and utilization of trees on farms. There is a need to promote agroforestry technologies, practices and capacity building in Kesses and Kapseret Sub Counties.

## TABLE OF CONTENTS

DECL	ARATION	. ii
DEDI	CATION	iii
ACKN	JOWLEDGEMENT	iv
ABST	RACT	v
TABL	E OF CONTENTS	vi
	OF TABLES	
	OF FIGURES	
	OF PLATES	
	OF ACRONYMS	
	ATIONAL DEFINITION OF TERMS	
	TER ONE	
INTR(	ODUCTION	.16
1.0.	Introduction	16
1.1.	Background to the Study	16
1.2.	Statement of the Problem	17
1.3.	Objectives	17
1.3.1.	Main Objective	. 17
1.3.2.	Specific objectives	. 17
1.4.	Research Questions	18
1.5.	Justification and Significance of the study	18
1.6.	Scope of the study	18
CHAP	TER TWO	.19
LITER	RATURE REVIEW	.19
2.0.	Introduction	19
2.1.	Agroforestry Situation	19
2.2.	Agroforestry promotion	20
2.3.	Availability of agroforestry trees	20
2.4.	Utilization of agroforestry trees	21
2.4.1.	Fodder production	21
2.4.2.	Soil improvement and Maintenance	. 22

2.4.3.	Food Security	. 22
2.4.4.	Timber and fuelwood production	. 23
2.4.5.	Substitute income for purchased products	. 23
2.5.	Factors influencing availability and utilization of agroforestry trees	24
2.5.1.	Gender	. 24
2.5.2.	Level of Education	25
2.5.3.	Labour	. 25
2.5.4.	Household and Food Security	. 26
2.5.5.	Land and Tree Tenure	26
2.5.6.	Farm Size	. 27
2.5.7.	Access to Markets	. 28
2.5.8.	Availability of information and training	. 29
2.6.	Knowledge gap	29
2.7.	Conceptual Framework	30
CHAP	TER THREE	.31
MATE	ERIALS AND METHODS	.31
3.0.	Introduction	31
3.1.	Study Area	31
Climat	e	31
Soils		32
Agricu	Itural Activities	. 33
Forestr	ry	33
Study S	Sites	33
3.2.	Research Design	34
3.3.	Target Population	34
3.4.	Sampling procedures, sample selection and size.	34
3.5.	Data collection	34
Tree S	pecies and their availability for use	. 35
Socio-	economic factors	35
3.6.	Data Analysis and Presentation.	35
CHAP	TER FOUR	.36
RESU	LTS	36

4.0.	Introduction	36
4.1.	Questionnaire Response Rate	36
4.2.	Socio-Demographic Characteristics of respondents.	36
4.2.1.	Gender of Respondents	. 36
4.2.2.	Age of respondents	. 37
4.2.3.1	Level of Education	. 37
4.3.	Availability of Agroforestry trees on farms	38
4.3.1.	Agroforestry Tree Cover	. 38
4.3.2.	Tree Accessibility for Use	. 40
4.5.	Utilization of agroforestry trees	42
4.6.	Socio-economic factors that influence availability and utilization	of
	agroforestry trees	43
4.7.	Effects of Socio-economic factors on Agroforestry Trees	45
CHAP	TER FIVE	.47
DISCU	JSSION	.47
5.0.	Introduction	47
5.1.	Socio – demographic factors and their implications on availability a	and
	utilization of agroforestry trees.	47
5.1.1.	Gender of Respondents and its implications	. 47
5.1.2.	Age of Respondents and its implications	. 48
5.1.3.1	Level of Education and its implications	. 48
5.2.	Availability of agroforestry trees	48
5.2.1.	Agroforestry tree cover and its impact on food security	. 48
5.2.2.	Tree Accessibility for Use	. 50
5.3.	Utilization of agroforestry trees	51
5.4.	Socio-economic factors that influence the availability and utilization	of
	agroforestry trees	53
5.4.1.	Land Tenure	. 53
5.4.2.	Level of Education	. 54
5.4.3.	Gender	. 55
5.4.4.	Labour	. 55
5.4.5.	Farm Size	. 56

5.4.6.	Information and Training	56
5.4.7.	Access to Markets	57
5.5.	Effects of socio-economic factors on agroforestry trees	58
CHAP	TER SIX	59
CONC	LUSIONS AND RECOMMENDATIONS	59
6.1. Co	onclusions	59
6.2.	Recommendations	59
6.2.1.	Recommendations for management/Farmers	59
6.2.2.	Recommendations for further Research	60
REFE	RENCES	61
APPEN	NDICES	69
APPEN	NDIX I: Tree species Available on farms in Kesses and Kapseret	Sub
	Counties	69
APPEN	NDIX II: Questionnaire	73

## LIST OF TABLES

Table 4.1. Questionnaire Response rate	36
Table 4.2. Gender of respondents	37
Table 4.3. Age of respondents	37
Table 4.4. Respondents level of education	38
Table 4.5. Tree Cover on Farms in Kesses and Kapseret Sub Counties	38
Table 4.6. General Tree Cover	39
Table 4.7. Availability of Agroforestry trees for use in Kesses and Kapseret Sub	Counties
	41
Table 4.8. Utilization of Agroforestry trees in the study areas	
Table 4.9. Socio-economic factors influencing availability and utilization of agree	oforestry
trees	44
Table 4.10. Relations between availability and utilization of agroforestry trees an	d socio-
economic factors	46

## LIST OF FIGURES

Figure 2.1.	Relationship between Agroforestry trees and Food Production	23
Figure 2.2.	Conceptual Framework for the Study	30
Figure 3.1.	Map of Uasin Gishu County showing the Study areas	32

## LIST OF PLATES

Plate 4.1.	A Plantation of Eucalyptus grandis trees in Kapseret Sub County	39
Plate 4.2.	Fruit garden with variety of fruit trees in Kesses Sub County	40
Plate 4.3	Harvesting Cupressus lusitanica trees for timber in Kesses Sub County	42
Plate 4.4.	A farmer using agroforestry trees in multiple ways in Kesses Sub County	43
DI ( 15		

Plate 4.5. Grevillea robusta windbreaks on the edge of a garden in Kapseret Sub County 45

#### AEZ Agro Ecological Zones CFA's **Community Forest Associations** CIDP County Integrated Development Plan CSC's Certificate of Stewardship Contracts DFID Department for International Development FAO Food and Agriculture Organization of the United Nations. FFS Farmer Field Schools Hectare. IAEA International Atomic Energy Agency **ICRAF** International Centre for Research in Agroforestry. (Also called World Agroforestry Centre) **IEBC** Independent Electoral and Boundaries Commission **ISFP** Integrated Social Forestry Program KEFRI Kenya Forestry Research Institute KFS Kenya Forest Service. **KWS** Kenya Wildlife Service **MDGs** Millennium Development Goals MoA Ministry of Agriculture. Target Population. NGO Non-Government Organisation. NRI Natural Resource Institute NRM Natural Resource Management

- UGC Uasin Gishu County
- UN United Nations

Ha

Ν

- United Nations Development Program. UNDP
- UoE University of Eldoret.

## LIST OF ACRONYMS

### **OPERATIONAL DEFINITION OF TERMS**

**Agroforestry -** The integration of agriculture and/or farming with forestry so the land can simultaneously be used for more than one purpose. This practice is meant to have both environmental and financial benefits. The presence of trees can provide benefits such as sheltering livestock from the elements and improving the soil so that crops will be more productive. The agroforestry system can also provide a more even income for landowners since all of their income is not tied to a few crops or a single season. Agroforestry can also make it easier for farmers to transition from one type of crop to another as market demand for their products changes.

**Agroforestry practices -** denotes a distinctive arrangement of components in space and time.

**Agroforestry systems** - are specific local agroforestry practices characterized by environment, plant species and their arrangement, management, and socioeconomic functioning. They include both traditional and modern land-use systems where trees are managed together with crops and/or animal production systems in agricultural settings on Structural basis, Functional basis, socioeconomic basis or on ecological basis.

**Agroforestry technologies -** refers to innovations or improvements, usually through scientific intervention, to either modify an existing agroforestry system or agroforestry practice, or develop a new one. Such technologies are often distinctly different from the existing systems/practices; so, they can easily be distinguished and characterized.

**Agroforestry Trees** – These are trees that are grown and managed for more than one output. When an agroforestry tree is planted, several needs and functions can be fulfilled at once. They may be used as a windbreak, while also supplying a staple food for the owner. They may be used as fencepost in a living fence, while also being the main source of firewood for the owner. They may be intercropped into existing fields, to supply nitrogen to the soil, and at the same time serve as a source of both food and firewood.

**Availability** - Availability in this context mean the physical availability of the agroforestry trees on farms and also the level at which trees can be accessed for use. The trees can exist in the farm but may not be available for use by the farmer due to existing government policies, cultural restrictions or other reasons.

**Socio-economic perspectives** - is the social science that studies how economic activity affects and is shaped by social processes. In general, it analyzes how societies progress, stagnate, or regress because of their local or regional economy, or the global economy.

**Tree cover** - The proportion per unit area of the ground covered by the vertical projection on to it of the overall tree crowns' (Spurr and Barnes, 1980).

**Utilization -** "Utilization" in its broadest sense means "*using in any form*." Forestry definition of utilization is "converting trees and other forest products into forms and commodities usable by mankind." This would include methods of logging, milling, and marketing.

## CHAPTER ONE INTRODUCTION

#### 1.0. Introduction

This chapter focus on the background of the study, problem statement, purpose of the study, research objectives and questions, justification, significance, limitations and scope of the study.

#### **1.1. Background to the Study**

Agroforestry is a collective name for land-use systems and practices where woody perennials such as trees, shrubs, bamboos and vines among others are deliberately integrated to create an agro-ecosystem with crops and/or animals on the same land management unit (Nair, 1993). The integration can either be in spatial mixture or in time sequence. There must be both ecological and economic interactions between the woody and non-woody components to qualify the system as agroforestry (Tewari, 2008).

One of the eight millennium development goals (MDGs), to which world leaders committed themselves in 2000, was to half extreme hunger and poverty by 2015 (UN Millennium Project, 2003). Since the mid-1990s, donor agencies have recognized the potential of trees for both poverty alleviation and provision of environmental services. These benefits change as household situations change and are influenced by a number of factors such as availability of land and labour, types of trees available, techniques, and risks involved in growing them, guaranteed benefits as well as markets for tree products. Thus, incorporation of appropriate trees in agroforestry land use systems provides an opportunity for subsistence farmers to reduce poverty, enhance food and nutritional security, human health and environmental sustainability. In this way, agroforestry tree domestication is seen as an important component of strategies to achieve the Millennium Development Goals (Garrity, 2004). In agroforestry systems, household characteristics, exogenous economic forces and biophysical factors interact in a complex way resulting in highly diverse, mixed smallholder agriculture systems (Shepherd and Soule, 1998).

Trees in rural landscapes provide a number of important socio-economic benefits among them fuelwood, fodder, timber, poles and mulch as well as services such as soil conservation, land demarcation, cultural rights and mitigation of climate change effects.

Past studies have shown that the management and utilization of resources by individuals, households and communities are characterized by their socioeconomic, cultural, political and Institutional characteristics and constraints, which ultimately control their access to and rights over these resources (Masozera and Alavalapati 2004). Despite these enormous benefits, little is known about social and economic factors that influence utilization of these trees. More investigations are needed to better understand how social networks can shape farmers' ecological knowledge of agrobiodiversity management, the adoption of more environmental-friendly farming systems and how their knowledge is transmitted through generations. (Segnon *et al*, 2015).

## **1.2.** Statement of the Problem

In Kesses and Kapseret Sub Counties of Uasin Gishu County in Kenya, many smallholder farmers own a diversity of tree species on their farms. Despite the tremendous importance of tree products and environmental services that underpin livelihoods for the rural poor, these products and services remain little understood and are thus poorly managed, barely recognized, inadequately appreciated and underinvested in. No studies have been done to asses whether these trees are available, how they benefit the communities nor whether they are efficiently and sustainably utilized. This study therefore focused on understanding the issue of tree availability and utilization at the level of households, and on understanding the broader context from which trees help farmers earn their living.

## 1.3. Objectives

#### **1.3.1.** Main Objective

The main objective of this research was to asses the availability and utilization of agroforestry trees from a Socio-economic perspective in Kesses and Kapseret Sub Counties in Uasin - Gishu County, Kenya.

#### **1.3.2.** Specific objectives

1. To determine the availability of agroforestry trees in Kesses and Kapseret Sub Counties.

- 2. To assess the utilization of agroforestry trees in Kesses and Kapseret Sub Counties.
- 3. To determine the socio-economic factors that influence the availability and utilization of agroforestry trees in Kesses and Kapseret Sub Counties.
- 4. To establish how socio-economic factors influence the availability and utilization of agroforestry trees in Kesses and Kapseret Sub Counties.

## 1.4. Research Questions

- 1. Are agroforestry trees available to farmers in Kesses and Kapseret Sub Counties?
- 2. How do farmers in Kesses and Kapseret Sub Counties utilize trees in their farms?
- 3. What are the Social and economic factors that influence the availability and use of agroforestry trees in Kesses and Kapseret Sub Counties?
- 4. How do Social and economic factors influence the availability and use of agroforestry trees in Kesses and Kapseret Sub Counties?

## 1.5. Justification and Significance of the study

Very few studies focusing on availability and utilization of agroforestry tree species in Kesses and Kapseret Sub Counties have been done. This has led to poor understanding of the benefits and profitable investment of the trees on farms. Results of this study will help in making appropriate recommendations for local and national policy formulation that would enhance availability and efficient use of on-farm tree species for domestic and industrial purposes. A broader understanding of the socio-economic factors affecting tree growing and management among smallholder farmers would enhance tree domestication, sustainable utilization and environmental conservation from a multi-disciplinary perspective.

### **1.6.** Scope of the study

The study covered two Sub Counties; Kesses and Kapseret of Uasin Gishu County. The target populations constituted farmers at different farming scales with similar climatic conditions and altitude range. Data collected included social, cultural and economic aspects of tree growing, management and utilization on farms.

## CHAPTER TWO LITERATURE REVIEW

### 2.0. Introduction

This Chapter sheds light on what the study is all about by highlighting what other researchers have done over the years in Kenya, Africa and around the world. The study is conducted in context of availability and utilization of agroforestry trees.

## 2.1. Agroforestry Situation

Cultivating trees in combination with crops and livestock is an ancient practice. Trees are harvested and processed into products for the intended consumers. They play a pivotal role in how rural households earn their living. Trees - Whether protected, cultivated or managed, have taken an important place as one of many smallholder land use options (FAO, 2014). For a farmer to consider tree cultivation, he or she looks at the possible benefits in terms of increasing income and his / her food and nutritional security.

Agroforestry production systems have been found to provide a multitude of goods and services and hence the capacity to address different constraints for different consumers over different time periods. They can contribute to household income or consumption directly through the production of goods such as fruits, poles, fuelwood and indirectly through goods and services such as fodder for livestock, reduction of land degradation, and improved soil and water conservation. In addition, other benefits can be realized downstream through reduction of soil erosion and/or increased water flow control. These systems at a more aggregate level can also provide services for international consumers, through benefits for example of carbon sequestration and protection of international waters (NRI, 2002).

There is, however, very little information available quantifying the contribution of agroforestry trees to household income, food security and welfare. This gap is especially of concern given the widespread use of agroforestry in development projects and extension programmes (Scherr and Müller, 1991).

Blaikie (1989) in his four premises reports that environment and access to resources is interpreted as: a dynamic relationship between patterns of access to resources and the 'environmental data' on which the outcomes of patterns of access are played out. So why are many issues of access to resources clouded with uncertainty? Is it because of unreliable data particularly on environmental change or the inability to identify reliably human agency in environmental change, or is it due to contradictory interpretations of the impact of land degradation? Despite all the questions and issues surrounding resource use and land degradation, formidable factors remain. Blaikie (1989) further argues that several factors will influence resource access and utilization trends. These factors are interlinked and include: environmental, social, political, economic and cultural aspects within and sometimes beyond the resident community.

## 2.2. Agroforestry promotion

Agroforestry promotion efforts by the government, aid agencies and local organizations have seldom taken into account the extent of existing tree growing on farms. Even when they have, project design and implementation have been hampered by a lack of information about why farmers have undertaken these types of activities on their own. In particular, the relationships between land use, capital, labour, and land ownership with respect to tree growing are not well-understood.

Arnold and Dewees (1998) argued that strategies to encourage tree planting on farms need to be based on an understanding of farmers' tree management in the context of household livelihood strategies, pointing out that little is known about "farmers' perceptions of the value of trees and about the constraints they face in developing tree resources. The concept of on-farm tree growing has been refined and expanded with emphasis on it being a farmer-driven and market-led process (Simons, 1996; Simons and Leakey, 2004) that takes a participatory approach to involve local communities (Leakey *et al*, 2003; Tchoundjeu *et al*, 1998). According to Simons and Leakey (2004), majority of species on most farms may be indigenous taxa but at the same time, introduced exotic taxa account for many of the trees on a farm. In Kenya, most farmlands contain tree species that are predominantly introduced varieties, such as *Grevillea robusta*, *Eucalyptus spp.*, *Acacia mearnsii*, *Cupressus lusitanica*. A number of indigenous species such as *Markhamia sp.*, *Croton sp* and *Sesbania sesban* also feature in farmlands (Bradley and Kuyper, 1985).

## 2.3. Availability of agroforestry trees

Availability in the context of this study means the extent to which the tree is available for use. According to Meurant (1991), trees can exist in the farm but may not be available for use by the farmer due to existing government policies or cultural restrictions, among others. Even though there may be well known regulations on the utilization of various tree species, local institutions may lack the capacity to implement the same due to a number of reasons like insecurity or general laxity by the government of the day. Logging of trees like *Juniperus procera, Santalum spicatum* and other endangered tree species have been banned. There are other tree species like *Ficus thonningii* which have cultural restrictions; harvesting of such trees is prohibited by most African Cultures because they are used to perform cultural rituals (Beech and Mervyn, 1913).

These factors may also contribute to overexploitation or underutilization of the agroforestry trees. There is, therefore, a need to build capacity on these regulations and consequently popularize them at various levels. There is also need to always have information regarding the policies and restrictions in place in order to monitor the extent of utilization of agroforestry trees.

## 2.4. Utilization of agroforestry trees

Utilization of agroforestry trees is the extent to which the farmers are using agroforestry trees (Simons, 1996; Simons and Leakey, 2004). The concept of on-farm tree growing has been refined and expanded with emphasis on it being a farmerdriven and market-led process. It has also been expanded in scope to accommodate methods and techniques involved in their management for multiple uses rather than for timber alone in order to improve their economic, social and ecological role. Trees contribute significantly to the total social and environmental benefits across a range of landscapes and economies. Some of the main benefits of agroforestry trees are discussed in subsequent sections.

### 2.4.1. Fodder production

Integrating trees into agroforestry systems where they can be planted close to each other and pruned or browsed intensively can help increase economic benefits. Trees and shrubs have long been used by farmers to feed their livestock as fodder. In this regard, it is Common practice for the farmers to prune branches or allow their animals to browse. In the highlands of central Kenya, farmers plant *Calliandra calothyrsus* and *Leucaena leucocephala* to use as feed for their zero grazed dairy cows (Franzel et al, 2003). This increases milk production and reduces production costs.

### 2.4.2. Soil improvement and Maintenance

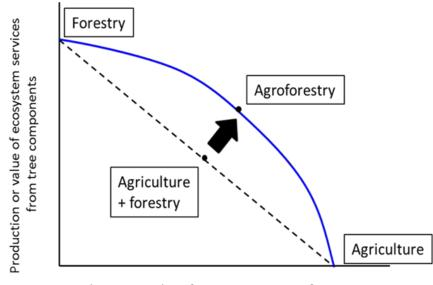
Decline in soil fertility is a key problem in many farming systems throughout the tropics due to intensified agriculture and reduced fallow periods. Improved tree fallows is one of the means developed by researchers to improve crop production. Place *et al*, (2004) argue that both poor and non-poor households in western Kenya were equally likely to use improved fallows and biomass transfer to increase soil fertility. Nuga and Iheanacho (2011) state that agroforestry practice through the incorporation of woody perennials has the potential of mitigating the impact of soil erosion, through the incorporation of both the above and below-ground tree biomass.

Biomass transfer (the manual transfer of green manure to crop plots) is another agroforestry practice that has been adopted by many farmers. This practice increases vegetable yields, extends the harvesting season and improves the quality of produce. Farmers in western Kenya who treated their farms with leaves from *Tithonia diversifolia* hedges grown along field boundaries, together with small amounts of phosphorus fertilizer, doubled their returns to labour (Place *et al*, 2002). In Malawi and Zambia, Franzel *et al*, (2002) found out that planting of either *Cajanus cajan*, *Tephrosia vogelii, Sesbania sesban* or *Gliricidia sepium* in fallows for two years, cutting them back, then following them with two to three years of maize cultivation increased maize yields compared with planting continuous unfertilized maize.

#### 2.4.3. Food Security

As population estimates for 2050 reach over 9 billion, issues of food security and nutrition have been dominating academic and policy debates, especially in relation to the global development agenda beyond 2015 (Agarwal *et al*, 2015).

In parallel, there is considerable evidence that suggests that forests and tree-based systems can play an important role in complementing agricultural production in providing better and more nutritionally-balanced diets (Vinceti *et al*, 2013). A study conducted in Europe showed that growing trees and crops in agroforestry systems generated a higher value of ecosystem services than growing them separately (Graves *et al*, 2007) as shown in Figure 2.1 below.



Production or value of ecosystem services from crops

#### Figure 2.1. Relationship between Agroforestry trees and Food Production

(Source: Graves et al, 2007)

### 2.4.4. Timber and fuelwood production

Agroforestry trees throughout the world are known to produce timber and fuelwood. In so doing, agroforestry practices provide alternative sources of tree products and services, hence reduce pressure on natural forests. They also prevent the felling of trees from the forests, reducing forest degradation and saving costs of transporting fuelwood. A case study in Tabora District, Tanzania showed that about 1,000 tobacco farmers started *Acacia crassicarpa* woodlots on farms to produce fuelwood for tobacco curing, intercropping the trees with maize during the first two years (Ramadhani *et al*, 2002). This tremendously reduced the cost of curing tobacco and improved food production.

#### 2.4.5. Substitute income for purchased products

Agroforestry generates cash income through the sale of tree products. It also provides products that the farmer would otherwise have to purchase, this is important given the lack of available cash in many farming households. For example, farmers substitute fodder shrubs for expensive dairy meal, nitrogen-fixing plants for mineral fertilizers and home-grown timber and fuelwood for wood bought off the farm (FAO, 2005).

Other benefits include production of medicinal herbs, Reduction of surface run-off and carbon sequestration.

#### 2.5. Factors influencing availability and utilization of agroforestry trees

Many factors among them socio-cultural and environmental affect the management and utilization of agroforestry trees. These factors determine the domestication of agroforestry trees. It is worth noting that these factors naturally do not act in isolation. They are interrelated with each other as well as with other factors like social and economic factors. Socio-economic factors which greatly influence on farm tree domestication and these include: household security, access to capital and incentives, access to markets, labour, gender, land tenure, farm size and knowledge on tree management. Socio-economic factors are aspects that relate to social and economic conditions of communities and less to the cultural and biophysical environment (Wafuke, 2012).

## 2.5.1. Gender

Agroforestry systems are not gender-neutral. Compared with men, women are frequently disadvantaged, for a range of interrelated cultural, socio-economic and institutional reasons, in their access to and control over agroforestry resources and in the availability of economic opportunities. They play different roles in a community and this can in different ways influence the management, availability and utilization of agroforestry trees. They often have different objectives for planting trees. Men are usually interested in trees for commercial purposes such as timber for production of poles, while women are more inclined to tree products for subsistence use such as firewood, soil fertility improvement, fodder and fruits. This is reflected in the tree attributes that men and women prefer. In some cultures, women may not be allowed to plant trees, (FAO 2013). In Uganda, the proportion of households where women managed fodder shrubs was over 80%. In Kenya, male-headed households had somewhat higher survival rates for fodder shrubs (45%) than women as compared to 31% but the differences were highly variable and not significant. In Zambia, 47% of women and only 29% of men had survival rates for Sesbania sesban of over 75%, six months after planting. For *Tephrosia vogelii* men had somewhat higher survival rates than women (Kiptot and Franzel 2011). All these studies have shown the difference between men and women in the management and utilization of agroforestry trees. Hence the current study set out if the same is the practice in Kesses and Kapseret Sub Counties.

### 2.5.2. Level of Education

Agroforestry systems continually change in design and management, thus calling for changes in knowledge, management skills and extension strategies. For farmers, introduction of a new species and/or system means that they will have to learn how to take care of it. The level of formal education is an important variable in any given population. Generally, education and awareness, whether formal or informal, shape perceptions, resource utilization, conservation, management and mindfulness of one's environment. Not only does education influence the demographic, but also the socio-economic characteristics of the population. In areas where there has been a tradition of agroforestry or use of forest products, promoters may be able to gain useful knowledge from the people practicing those techniques.

According to a study conducted in Yemen that involved Highland and Lowland farmers, and in which lowland farmer groups had higher average education levels than highlanders (Safa, 2005), schooling was positively related to income. This may be due to the presence of educational infrastructure and the level of farm income which affected the interest in acquiring education for the poorer lowland farmers. The significant coefficients for the highland farms were similar to those of the regression of farmer income generally. This may suggest that either lowland farmers required a higher education level to complement their farm income or that education was more accessible for the lowland farmers. This generally suggests that level of education was a significant explanatory variable. Muhammad (2011) notes that education level of the head of the family is an important factor that determines on-farm growing of trees. The influence of education (literacy) on agroforestry systems is highly correlated. The educated farmers allocate more land to trees as compared to illiterate farmers (Jamilu et al, 2014). This may be associated with the higher incomes of the educated class due more off-farm employment opportunities and the higher level of to awareness/understanding on the importance of tree cultivation. Farmer's knowledge of agrobiodiversity management is correlated with involvement in crop-tree-livestock systems and agroforestry systems (Segnon *et al*, 2015)

### 2.5.3. Labour

Most agroforestry systems are not mechanized. This is illustrated in a study conducted on integrated crop management and organic systems in Europe which involved pest management, weed control, defoliation and thinning in apples (Tresnik and Parente, 2007). Apple production in an agroforestry setup requires more labour since it involves manual operations. In another study on socio-economic factors affecting apple production in Southwestern Uganda, labour costs were the highest, accounting for 41.8% of the total annual production costs (Ntakyo *et al*, 2013). These findings show that labour is a major factor in agroforestry systems involving apple production.

#### 2.5.4. Household and Food Security

Household security, as a factor in the domestication of agroforestry trees relates to the need that any introduced agroforestry system must at least not detract from farmer/household security, and at best increase it (IAEA, 2008; Glover, 2011), whereas food insecurity is described as a condition in which people lack basic food intake to provide them with the energy and nutrients for fully productive lives. This implies that food security exists when all people, at all times, have access to sufficient, safe and nutritious food to meet their dietary needs and food preferences for an active and healthy life. Food security has four major aspects; food availability, food access, food stability and food utilization (Cromwell and Slater, 2004).

The reliance of people on trees and forests is limitless. Nearly 1.6 billion people in the World rely on forest resources for their livelihood and 1.2 billion people in developing countries use trees on farms to generate food and cash (FAO, 2011). Farmers will always be reluctant to plant trees unless the security of their household is not put at risk and preferably enhanced such as through meeting basic needs such as food or poles or through production of goods which can be sold. Security can be enhanced by an agroforestry system through provision of basic needs such as food, construction wood, and fuelwood, through cash income or through decreasing labour or input costs (Current and Scherr, 1995)

### 2.5.5. Land and Tree Tenure

In agroforestry, tenure concerns both land tenure and tree tenure. Although tree and land tenure are distinct, each affects the other (Wessel, 1996). Because of the long-term nature of agroforestry systems, security of land tenure is an important factor in planting, managing and utilizing tree species in agroforestry systems. The household rights over trees must be sufficient to justify the effort of planting them, and the right

to harvest and utilize trees must be exclusive enough to give a return on investment. Generally, in most areas of Kenya, property rights are traditionally passed from father to son. If a man has more than one wife, each wife with sons may be allotted an equal share of the father's land to be distributed among the sons, although the wife may continue to work on the lands she worked even after her husband has passed on. If a man dies without male heirs, his eldest brother will usually get control over the land (Kameri-Mbote, 2005). It is critical to realise that women are rarely land owners in Kenya. The Right of women to use land generally comes through men, either from a husband as part of his holdings or from other male family members.

Security of tenure over the land cultivated stimulates the farmers' commitment to protect and develop the area owned. Being able to harvest, utilize and market the products derived from the development of their tenured land are incentives for them to continue doing so not only for their individual benefit in the long term but also for the community and nation in general (Bugayong, 2003). In Philippines, the expansion of cultivated uplands were observed in sites due to parcellation of forestlands through the Certificate of Stewardship Contracts (CSCs) awarded to Integrated Social Forestry Program (ISFP) participants (Tadeo, 1994).

According to Place (1995), farmers with insecure land rights are unable or unwilling to maintain trees on their farms. In many countries, bans on cutting down trees are a disincentive for farmers to plant them. Therefore, mechanisms are needed to exempt trees on farms from such ordinances (Current and Scherr, 1995).

In Ghana, tenants were required to maintain economic tree growing on the land but they were prohibited from planting any themselves (Fortmann, 1985). Hence the landowners had the right to the fruits; while the tenants could harvest for personal use, but never for sale. Without the landlord's permission they could not fell certain trees. Therefore, in such a system, sustainable management of agroforestry trees may be difficult.

## 2.5.6. Farm Size

When household farm sizes are large, farmers may be more willing to plant agroforestry trees (Glover *et al*, 2013). On the other hand, when farm sizes are small, they may become more interested in higher yielding crop systems or highly

productive home gardens. Substantial efforts are required to domesticate tree species and to increase their cultivation on smallholder farms. Under these conditions, integrated land use practices such as agroforestry are a convenient approach to improved livelihoods (Glover *et al*, 2013).

#### 2.5.7. Access to Markets

Agroforestry systems can produce cash income through marketing of tree products. If an agroforestry unit's objective is a marketable product, then it is critical that there is an accessible and stable market. The market prices have to be favourable and attractive to the farmer. This means that prices have to be stable and high enough to secure a profit margin.

According to Roshetko *et al*, (2002), commercial opportunities exist for farm communities to transform their traditional agroforestry systems towards market orientation. Traditional management approaches produce small quantities of many products primarily for household consumption with limited market sales. In Indonesia replicable and efficient extension approaches are designed to reach motivated and innovative farmers who are committed to improving their incomes by increasing the production and market access for their agroforestry products (Roshetko *et al*, 2002).

Ideally, demand assessment before planting trees is a critical first step in agroforestry, as looking for a market only in times of surplus is problematic. Predo (2002) found that tree farming was more profitable than annual crop production, although uncertain marketing conditions deterred tree planting. Further, smallholders generally have weak market linkages and poor access to market information (Hammett, 1994; Arocena-Fransico and Raintree, 1993). It is advantageous to assist farmers to sell their produce locally before they attempt to enter a more competitive export market, and to help them strengthen their links with the private sector as part of market development.

Scherr (1999) and Landell-Mills (2002) allude that the existence of accessible markets for tree products is a vital criterion for any agroforestry system. Otherwise, the development of economically viable systems might not be achieved. Disregarding few exceptions, the marketing system for agroforestry produce in India is unorganised (National Agroforestry Policy, 2014).

### 2.5.8. Availability of information and training

Farmers need more information and training for agroforestry relative to other agricultural activities, the absence of which limits the spread of some agroforestry practices. When starting operations, farmers often lack skills to establish tree and shrub nurseries, pre-treat the seeds, and carry out tree pruning activities. However, extension strategies that include farmer field schools (FFS), exchange visits and farmer training, are effective ways of disseminating needed information (FAO, 2005).

## 2.6. Knowledge gap

Although agroforestry trees are widely known to diversify and sustain on-farm production for increased social, economic and environmental benefits to households, these benefits could not be ascertained for land users in Kesses and Kapseret Sub Counties of Uasin Gishu County, Kenya where trees are a common feature in the majority of farm holdings unless this study was conducted. This research was guided by a Sustainable livelihoods framework (Carney, 1998; DFID, 1999) The study aimed at addressing the foregoing observations by identifying and examining the social and economic factors influencing the availability and efficient utilization of agroforestry trees in the two Sub Counties with a view of proposing policy and management recommendations to improve this.

## 2.7. Conceptual Framework

The conceptual framework below shows the relationship between socio-economic factors, benefits of agroforestry trees; availability and utilization of agroforestry trees and their possible effects on livelihoods of smallholder farmers.

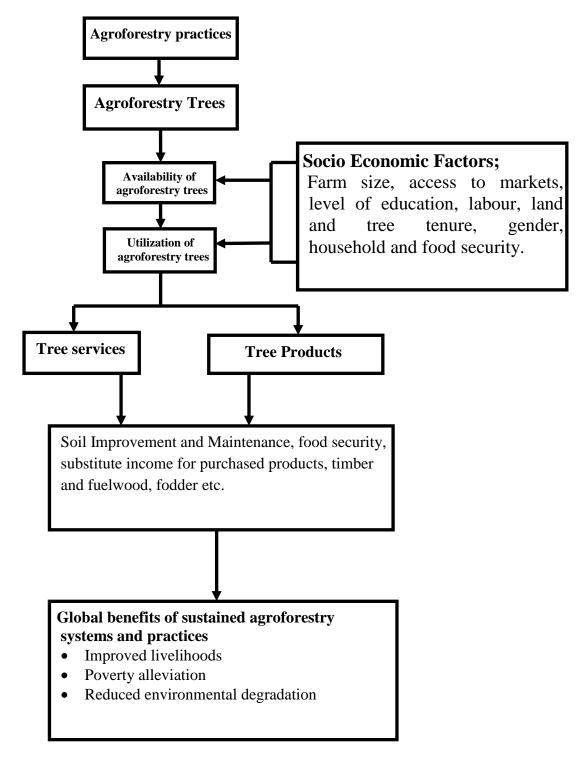


Figure 2.2. Conceptual Framework for the sudy

#### **CHAPTER THREE**

### **MATERIALS AND METHODS**

#### **3.0.** Introduction

This chapter discusses the study area and methods that were used to achieve the objectives of the study. The chapter begins with a description of the study area, research design adopted for the study, sampling design, data collection, methods, instruments and procedures, description of the target population and the sample, validity of the research instruments used, data collection procedures and data analysis; procedures and presentation techniques.

### 3.1. Study Area

The study was conducted in Kesses and Kapseret Sub Counties, two of the six Sub Counties of Uasin Gishu County, Kenya (Figure 3.1). Uasin Gishu County lies on a 1680m to 2980m plateau in Kenya's former Rift Valley Province. The County, which is situated in the mid-west of the Rift Valley and 330km North West of Nairobi, is a cosmopolitan region, covering an area of 3345.2 square kilometres. It borders Kericho County to the south, Nandi to the south west, Kakamega to the west, Trans Nzoia to the north, Elgeyo Marakwet to the east and Baringo to the South East. The county is named after the Ilwuasinkishu Maasai clan who initially used the area for grazing. Uasin Gishu is a major Wheat, maize and livestock-producing region. Most agricultural production comes from smallholders with wheat and maize produced under plantation systems. Vegetables, Millet and sorghum are produced for both domestic and commercial purposes. The other Sub Counties that make up Uasin Gishu are Ainabkoi, Moiben, Soy and Turbo. The County has 51 locations and 100 sub-locations (Figure 3.1). Uasin Gishu County has a total population of 894,179 with 345,559 residing in urban areas with 202,000 households (NPC 2009). The County has an average land holding of 5 hectares in rural areas and a quarter of a hectare in Eldoret municipality.

## Climate

Being in a highland area, Uasin Gishu experiences high rainfall that is evenly distributed throughout the year. The average rainfall ranges between 624.9mm-1560.4mm occurring between the months of March and September with two distinct

peaks in May and August. The areas with relatively higher rainfall are Ainabkoi, Kapseret and Kesses Sub counties. Turbo, Moiben and Soy sub-counties receive relatively lower amounts of rainfall. The dry spells begin in the month of November and end in February. Temperatures range between 7°C and 29°C (a mean of 18°C). The rainfall and temperatures in the County are ideal for both livestock and crop farming. (Figure 3.1)

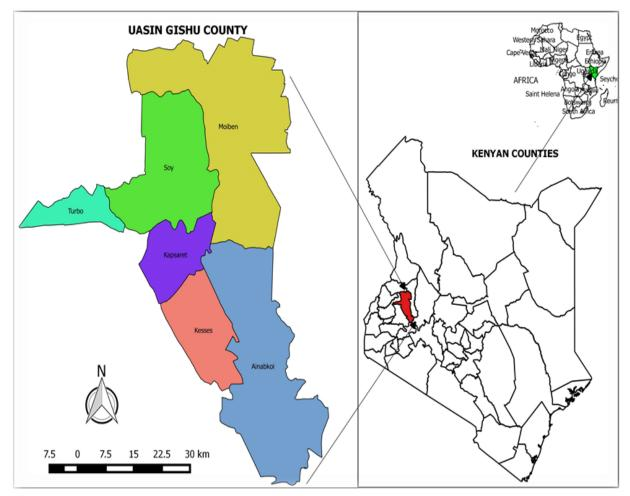


Figure 3.1. Map of Uasin Gishu County showing the Study area (Source: IEBC 2012)

### Soils

There are four main soil types in the County;

**Red loam soils**: occur mainly in the northern part of the County in Turbo, Moi's Bridge and Lower Moiben. The soils are derived from the basement complex rocks e.g. granites and laterites, and support maize and sunflower farming and cattle rearing. Vegetation is comprised of trees and grassland.

**Brown loam soils** occur in high altitude areas of the County around Ainabkoi, Kesses and Kaptagat. They derive from both volcanic and basement complex rocks. Vegetation is natural highland forest, thick grassland (mainly Kikuyu grass), and bush land. These are deep soils good for forestry, and farming of dairy, wheat, pyrethrum, potato, oat and barley.

**Red clay soils** are found around Soy, Upper Moiben, and Nandi border areas. In some areas, there is murram close to the surface. The soils support wheat and maize growing.

**Brown clay soils** characterize the plateau and cover most of the Upper Lessos plateau areas. They are mostly shallow with murram close to the surface and are poorly drained. The soils are excellent for livestock rearing.

#### **Agricultural Activities**

Uasin Gishu County has 2,995 sq. km arable land, 332.78 sq. km non arable (hilly and rocky), 23.4 sq. km water mass and 196 sq. km urban area). Vegetation range from open grassland with scattered acacia trees, to natural highland forests and bush land. It has 3 agro ecological zones (AEZ) (lower highland, upper highland and upper midland). The crop enterprises include food crops, cash/industrial crops and horticultural crops whereas the livestock enterprises include dairy, poultry, sheep, goats, pigs, bee keeping and fish farming.

## Forestry

The County has a total of 29,802 hectares of gazetted forests out of which 13,184 hectares (or 44%) is under plantation while 16,618 (or 56%) are under indigenous forest cover. The gazetted forests are in Nabkoi, Timboroa, Kipkurere, Lorenge, Cengalo and Kapseret. There exist Community Forest Associations (CFAs) involved in forestry as an income generating activity. The growing of woodlots is scattered across the County and is emerging as a significant carbon sink and income generating activity. There exists a big market both in the County and outside for forest products such as poles, timber and wood fuel.

#### **Study Sites**

The study was conducted in two of the Sub-Counties of Uasin Gishu County; Kesses and Kapseret. Kesses has an area of approximately 299 square kilometres with a total population of 135,979 and a Population Density of 454.8 per square Kilometre

whereas Kapseret has an area of approximately 451 square kilometres with a total population of 121,178 (Republic of Kenya, 2009) and a Population Density of 268.7 per square Kilometre.

## **3.2.** Research Design

The study employed a survey design: A survey is an investigation about the characteristics of a given population by means of collecting data from a sample of that population and estimating their characteristics through the systematic use of statistical methodology.

## **3.3.** Target Population

The research targeted 60 farmers, one agricultural extension officer and one forest extension officer per Sub County giving a total of 120 farmers and two extension officers in total.

## 3.4. Sampling procedures, sample selection and size.

The farmers were purposively selected at both Sub County and locational levels with assistance from the extension officers. Purposive Sampling was used to select a total of 120 farmers who had practiced agroforestry for at least two years. 60 farmers were selected from Kesses sub county and 60 farmers from Kapseret Sub County. They were purposively selected using lists of agroforestry farmers obtained from Agricultural and forestry extension offices at the Sub County headquarters. Heads of selected households were interviewed from July 2013 to September 2013 using a pretested questionnaire. During the same period, 1 Forestry and 1 agricultural extension officer from each Sub County were interviewed. In situations where farmers were not able to understand English, the interviews were conducted in the farmers' local language. Key local informants and extension staff from the Ministry of Agriculture provided logistic support to selected farms. Appointments and consent for interviews were sought from prospective interviewees with the purpose and benefits of the study explained prior to the actual interview

## 3.5. Data collection

A Pilot survey was carried out in both Kesses and Kapseret Sub Counties but on a separate population with similar characteristics to the target population to test the research instruments. The farmers were interviewed using a pretested questionnaire and extension officers were interviewed qualitatively to extract supplementary information.

#### Tree Species and their availability for use

A total enumeration of all the existing trees within the selected farms was done using a structured questionnaire with specific questions to determine their growing niches, ascertain availability of the said tree species for use by the farmers, and record the specific uses of the trees. All trees were inventoried according to Beentje (1994) for each tree species encountered, its abundance (the total number of trees on the farm) and on-farm functions (defined in this survey as all products and services provided by the species to the farming household).

#### **Socio-economic factors**

Structured questionnaires were used to get information from the respondents on the various social and economic factors affecting availability and use of the various agroforestry tree species in the households, and how these factors influenced the target parameters. The questionnaires contained both open and closed – ended questions.

## **3.6.** Data Analysis and Presentation.

Data was entered and analysed using the Statistical Package for Social Sciences (SPSS Version 18). Statistical analyses were done using descriptive statistics to determine means, frequency counts and percentages. A 5 point scale was also used to categorize qualitative data using a scale ranging from (1-Strongly Disagree to 5-Strongly agree). Pearson's Coefficient of Correlation was used to show how the socio-economic factors influence availability and utilization of agroforestry trees. The results were presented in tables and plates.

### **CHAPTER FOUR**

## RESULTS

## 4.0. Introduction

This chapter presents the results of the study. The results are presented in form of tables and descriptive summaries.

## 4.1. Questionnaire Response Rate

From the study, 114 respondents out of the target 120 respondents sampled from Kesses and Kapseret Sub Counties returned the questionnaires duly completed. This gave a response rate of 95% (Table 4.1). The reason why some of the questionnaires were not returned include; respondents misplaced the questionnaires and were not willing to refill them, while others were unreachable even after home visits.

Category	Ke	sses	Кар	Kapseret		ГAL
	Frequency (F)	Percentage (%)	Frequency (F)	Percentage (%)	Frequency (F)	Percentage (%)
Returned	56	47	58	48	114	95
Not returned	4	3	2	2	6	5
Total	60	50	60	50	120	100

Table 4.1. Questionnaire Response rate

## 4.2. Socio-Demographic Characteristics of respondents.

Demographic information encompasses the size, structure, and distribution of a population, and associated spatial and/or temporal changes in response to time, birth, migration, ageing and death.

## 4.2.1. Gender of Respondents

From Table 4.2, 49% of the respondents comprising 14% male and 35% female were from Kesses Sub County, while 51% comprising 25% male and 26% female were from Kapseret. Overall, majority of the respondents (71 out of 114, 61%) were females while (43 out of 114, 39%) were male.

		Gei	nder			
		Male	Female			
Kesses	No.	16	40	56		
	% of Total	14	35	49		
Kapseret	No.	28	30	58		
	% of Total	25	26	51		
Total	No.	43	71	114		
	% of Total	39	61	100		

### Table 4. 2. Gender of respondents

### 4.2.2. Age of respondents

Table 4.3 shows that 56 respondents (49%) were from Kesses Sub-county, whereas 59 respondents (52%) were from Kapseret. Overall, of the 56 respondents in Kesses, (9%) were youthful at the age of 21 -30 years, while (5%) were above 51 years. Of the 58 respondents in Kapseret, (15%) were above 51 years while the minority (4%) were 21 - 30 years of age. Overall, twenty two (22) respondents (20%) were above 51 years, 13% were between 21-30 years while 30% were between 31-40 years. The highest percentage of respondents (38%) was recorded for the age group between 41-50 years.

			Age (years)							
		21-30	31-40	41-50	Above 51					
Kesses	No.	10	19	21	6	56				
	% of Total	9	17	18	5	49				
Kapseret	No.	5	15	22	16	58				
	% of Total	4	13	19	15	52				
Total	No.	15	34	43	22	114				
	% of Total	13	30	38	20	101				

### 4.2.3. Level of Education

Table 4.4 indicates that 10% of the respondents had no formal education, while 90% had various levels ranging from adult education (9%), primary education (22%), secondary education (43%) to post-secondary education (16%).

Level of	Education		LEVEL OF EDUCATION							
		No Formal	Adult	Primary	Secondary	Post-				
		Education	Education	Education	Education	Secondary				
						Education				
Kesses	No.	8	4	14	23	7	56			
	% of Total	7	4	12	20	6	49			
Kapseret	No.	4	6	11	26	11	58			
	% of Total	3	5	10	23	10	51			
Total	No.	12	10	25	49	18	114			
	% of Total	10	9	22	43	16	100			

### Table 4.4. Level of education

### 4.3. Availability of Agroforestry trees on farms

### 4.3.1. Agroforestry Tree Cover

### Tree cover on farms

From the results in Table 4.5 below, 31 respondents (27.2%) indicated that the tree cover on farms in Kesses and Kapseret sub counties had increased, 40 respondents (35.1%) agreed that the tree cover had decreased, while 43 of the respondents (37.7%) agreed that the tree cover on farms had remained the same. This shows that more respondents (37%) reported that tree cover on farms has remained the same.

### Table 4. 5. Tree Cover on Farms

Tree Cover on Farms	Frequen	су	Percenta	ıge (%)	Percentage (%)
Thee Cover on Farms	Kesses	Kapseret	Kesses	Kapseret	Total
Increased	19	12	17	11	27
Decreased	17	24	15	21	36
Remained Same	20	22	18	19	37
Total	56	58	49	51	100



Plate 4.1. A Plantation of *Eucalyptus grandis* trees in Kapseret (Source : Author, 2015)

### **General tree cover**

The Study also sought to understand the general tree cover in the study area. Results in Table 4.6 below, indicated that 23 respondents (19% of the total) stated that the general tree cover had increased, 52 respondents (47%) reported that the tree cover had reduced, while 39 respondents (34%) alluded that the general tree cover has remained the same. This shows that more respondents (47%) indicated that the tree cover in Kesses and Kapseret Sub Counties has generally reduced.

General Tree	Frequency	y	Percentag	ge (%)	Percentage	
Cover					(%)	
	Kesses	Kapseret	Kesses	Kapseret	Total	
Increased	14	9	12	8	19	
Decreased	23	29	20	25	47	
Remained Same	19	20	17	18	34	
Total	56	58	49	51	100	

Table 4	.6. Gene	ral Tree	Cover
---------	----------	----------	-------

### Tree species diversity

An inventory of tree species among the sampled households and their uses was taken and a list of species of trees that existed on their land and their uses documented. A total of 31 tree species was observed in the study area, most of which had multiple uses (Appendix I). According to the results, an average of 96 (84.2%) respondents grew *Eucalyptus grandis*, while 92 (80.7%) respondents grew Cypress on their farms. (Plate 4.1 and 4.2) 71 (62.3%) respondents cultivated Grevillea 45 (39.5%) grew Wattle trees. The least cultivated agroforestry trees are *Cordia abyssinica* and *Spathodea campanulata at* 4 (3.5%) and 3 (2.6%) of the respondents respectively. This showed that Blue gum was the most preferred and widely grown tree species followed by cypress, Grevillea and Wattle trees. Some respondents however, grew fruit trees (Plate 4.2).



Plate 4.2. A fruit garden with variety of fruit trees in Kesses (Source : Author, 2015)

### 4.3.2. Tree Accessibility for Use

Although trees can exist in the farm, they are not available for use by the farmer due to existing government policies or cultural restrictions a fact that was supported by 81.6% of the respondents who responded in the affirmative. On a 5-point scale, the mean score of the responses was supported by a mean of 4.2807, indicating that there was a higher level of agreement on the questionnaire statements by respondents, (Table 4.7).

Availability of Agroforestry Trees for use	Stro Agr	ongly ee	Agı	·ee	Und	ecided	Disa	agree	Stro Disa	8-2	Mean
(N = 114)	F	%	F	%	F	%	F	%	F	%	
Trees are available for use	53	46.5	54	47.4	7	6.1	0	0.0	0	0.0	4.41
Trees exist in the farm but not available for use by farmers	53	46.5	40	35.1	21	18.4	0	0.0	0	0.0	4.28
Lack of capacity to implement regulations on utilization	46	40.4	54	47.3	14	12.3	0	0.0	0	0.0	4.16
A need to build capacity to implement tree regulations and popularize them at various levels	30	26.3	33	28.9	6	5.3	22	19.3	23	20.2	3.22

Table 4. 7. Availability of Agroforestry trees for use in Kesses and Kapseret

According to the results, 93.9% of the respondents agreed that the trees were available for use. The responses were spread around the mean at 4.41. From these results, it may be concluded that trees were available for use in Kesses and Kapseret sub counties.

Further, the issue that local institutions such as KFS and KWS lack the capacity to implement regulation on utilization of trees due to insecurity or the general laxity by the government was supported by 87.8% of respondents who strongly agreed. On a 5-point scale the mean score of the responses was 4.16 which indicate that there was a higher level of agreement on the questionnaire statements by respondents. 55.2% of the respondents agreed that there was need to build capacities of Institutions such as KFS and KWS so that they can have the ability to implement regulations and popularise agroforestry trees at various levels of society. This was supported by a mean of 3.22.



Plate 4.3. A farmer harvesting *Cupressus lusitanica* for timber in Kesses (Source : Author, 2015)

### 4.5. Utilization of agroforestry trees

According to the results, 82.6% of the respondents agreed that agroforestry generates substitute income for purchased products (Table 4.8). This was supported by a mean of 3.82. Agroforestry trees also produce timber and fuel wood as supported by 77.5% of the respondents, and was supported by a mean of 3.48. That agroforestry trees improves soil fertility was supported by of 47.5% of the respondents and a mean of 3.76.

Utilization of agroforestry trees	Strongly Agree		Agree		Undecided		Disagree		Strongly Disagree		Mean
	F	%	F	%	F	%	F	%	F	%	
Fodder for livestock	6	5	6	5	24	22	32	28.3	45	39.7	4.20
Fuel wood and timber	52	46	36	31.5	23	20	3	2.5	0	0	3.48
Increased Income	57	50	37	32.6	11	9.5	9	7.9	0	0	3.82
Food Security	12	10.6	19	17.1	31	27	30	26	22	19.3	4.15
Soil Improvement	38	33	17	14.5	23	20	26	23	11	9.5	3.76

Table 4.8. Utilization of Agroforestry trees by respondents

The issue that trees increase food security was supported by 27.7% of the respondents and supported by a mean of 4.15, while 10% of the respondents used trees for livestock fodder. The results were supported by a mean of 4.20 on a 5-point scale, which indicates a higher level of agreement on the questionnaire statement.



Plate 4.4. A farmer uses agroforestry trees in multiple ways in Kesses (Source : Author, 2015)

# 4.6. Socio-economic factors that influence availability and utilization of agroforestry trees

According to the results, 79.8% of the respondents agreed that gender influences the management and utilization of agroforestry trees, 57.9% supported the issue that the level of education influences the availability and utilization of agroforestry trees, and 57.9% agreed that availability of labour influences the management and utilization of agroforestry trees. Further, 74.6% of the respondents agreed that household security influenced the domestication of agroforestry trees, all respondents agreed that land and tree tenure influences the availability and utilization of agroforestry trees, and 96.5% agreed that farm size influences the availability and utilization of agroforestry trees. The study also found out that an average land holding in Kesses and Kapseret is 1.5 acres. In addition, 62.3% agreed that access to market influences the availability and utilization of agroforestry trees, and lastly, 80.7% of the respondents agreed that availability of information and training influences the availability and utilization of agroforestry trees.

Results also show that the overall mean score of the above responses was 4.17 which indicates that there was a higher level of agreement on the questionnaire statements by respondents. From these results, it can be concluded that gender, level of education, availability of labour, household security, land and tree tenure, farm size, access to market and availability of information and training are socio-economic factors that influence the availability and utilization of agroforestry trees in Kesses and Kapseret sub counties (Table 4.9) and Plate 4.5.

Factors Influencing Utilization	Strongly Agree		A	Agree		Undecided		Disagree		ongly agree	Mean
	F	%	F	%	F	%	F	%	F	%	
Gender	56	49.1	35	30.7	23	20.2	0	0.0	0	0.0	4.29
Level of Education	26	22.8	40	35.1	35	30.7	9	7.9	4	3.5	3.66
labour	27	23.7	39	34.2	37	32.5	9	7.8	2	1.8	3.70
Household security	38	33.3	47	41.2	29	25.4	0	0	0	0	4.29
Land and Tree Tenure	66	57.9	48	42.1	0	0.0	0	0.0	0	0.0	4.58
Farm Size	47	41.2	63	55.3	4	3.5	0	0.0	0	0.0	4.38
Access to market	19	16.7	52	45.6	43	37.7	0	0.0	0	0.0	3.79
Information and	53	46.5	39	34.2	10	8.8	12	10.5	0	0.0	4.17
training											

Table 4.9. Socio-economic factors influencing availability and utilization



Plate 4.5. *Grevillea robusta* windbreaks on the edge of a garden in Kapseret (Source : Author, 2015)

### 4.7. Effects of Socio-economic factors on Agroforestry Trees

Correlations between availability, utilization and socio-economic factors using Pearson's coefficient of correlation showed significant positive relationships. Availability of agroforestry trees showed a positive relationship with utilization (r= .786, n=114, p<0.0001) while availability of agroforestry trees also showed a positive relationship with socio-economic factors (r= .877, n=114, p<0.0001). Utilization also had a positive relationship with the socio-economic factors (r= .854, n=114, p<0.0001) as shown in Table 4.10

		Availability of	Utilization of	Socio-
		Agroforestry	Agroforestry	economic
		Trees	Trees	Factors
Availability	Pearson	1	.786**	.877**
	Correlation			
	Sig. (2-		.000	.000
	tailed)			
Utilization	Pearson	.786**	1	.854**
	Correlation			
	Sig. (2-	.000		.000
	tailed)			
Socio-	Pearson	.877**	.854**	1
economic	Correlation			
Factors	Sig. (2-	.000	.000	
	tailed)			
**. Correlation	is significant at	the 0.01 level (2-tailed	1).	

 Table 4.10. Relations between availability and utilization of agroforestry trees and socio 

 economic factors

### CHAPTER FIVE DISCUSSION

### 5.0. Introduction

This chapter discusses the results of the study. Discussion of the findings is guided by the study objectives. The discussion is supported with findings from existing literature and other research works.

# 5.1. Socio – demographic factors and their implications on availability and utilization of agroforestry trees.

The questionnaire return rate of 95% is viewed as being very good and gives an adequate representation of the characteristics of the entire targeted population according to Mugenda and Mugenda (2003). More support is received from Creswell (2003) who provides guidance that a 40% response rate is adequate.

### 5.1.1. Gender of Respondents and its implications

From the results, 60.5% of the respondents were females. This indicates that women have started taking management roles of the households which may imply that men are more involved in off-farm activities more than the women, although these could not explain whether women have control over agroforestry trees existing on farms. This gender difference between male and female respondents was significant and therefore indicates the importance of women in agroforestry. These may be linked to the lower priority given by both men and women to agroforestry as an economic venture, although the percentage of women prioritizing agroforestry is slightly higher than that of men (Catacutan and Naz, 2015). However, this is not in agreement with the study by Catacutan and Naz (2015) who found out that decisions regarding agroforestry and crop production are generally held by men. Women participate less in deciding what trees or crops to plant, harvest and / or how much of the produce should be sold to the market due to socio-cultural reasoning others.

A research by Meijer, Sileshi, Kundhlande, Catacutan & Nieuwenhuis, (2015) suggested that male and female farmers play different roles when it comes to decision-making and implementation of activities related to tree planting and tree management. Tree planting and tree management were found to be mainly the domain of men; although decision-making on tree planting by the wife and joint decision-

making on tree management resulted in higher densities of trees planted on farms compared to situations where decisions were made by the husband alone. These findings do not concur with results of the current study where there are more women involved in agroforestry activities yet there is a decline in the general tree cover.

### 5.1.2. Age of Respondents and its implications

From the results, it emerged that 57% percent of respondents were above the age of 41 years and according to Olujide and Oladele (2011), age is significantly related to the knowledge of agroforestry and therefore in this case it means that there is a good source of labour. An explanation to this is that more adult members in a household means that more quality labour would be available for planting and domestication of agroforestry trees. This agreed with the findings of Villano and Fleming (2004).

### **5.1.3.** Level of Education and its implications

From the results it emerged that 10.5% of the respondents had no formal education, while 89.5% are of various levels of education. According to Amaza and Tashikalma (2003) and Hawkins *et al*, 2009), the literacy level of farmers is important as it determines the rate of adoption and practice of agroforestry technologies and their ability to adapt to change in agroforestry technologies. This means that farmers who acquire some level of education are more likely to practice and benefit from agroforestry trees than the ones who don't have any form of education. At the same time it implies that the respondents could practice most agroforestry technologies due to their enhanced ability to acquire technical knowledge like application of fertilizers, use of pesticides and improved planting materials (Jamala *et al*, 2013). This is also the case in Kesses and Kapseret Sub Counties.

### 5.2. Availability of agroforestry trees

#### 5.2.1. Agroforestry tree cover and its impact on food security

Majority of the respondents agreed that tree cover on farms in the two study areas has remained the same over the years. According to Sanchez & Swaminathan (2005), rapid population growth is increasing pressure on land, and as a result, smallholder farmers are forced to undertake more intensive agriculture with continuous cropping, which in turn results in declining levels of soil fertility and crop yield, thus compromising food security. Colfer *et al*, 2008; Vinceti *et al*, 2008; Arnold *et al*,

2011) found results that are supportive of the fact that agroforestry is likely to play a positive role in food security. Zubair and Garforth (2006) studied the perceptions and attitudes of farmers in Pakistan and found that their willingness to grow trees on their farms was a function of their attitudes towards the benefits and challenges of growing trees. Findings of the current study agree with these reasons since 72.7% of respondents reported that tree cover on farms had either reduced or remained the same.

### General tree cover and its implications on respondents on-farm decision making.

The study also sought to understand the general tree cover in Kesses and Kapseret Sub counties and results showed that most of the respondents (46%) believe that the general tree cover had reduced. This could be supported by a number of reasons among them population pressure which is a major hindrance to agroforestry tree planting (Mauambeta *et al*, 2010; NSO, 2008). However, smaller farm sizes were found to be a factor which contributes to higher density of trees in Chiradzulu compared to Mzimba in Malawi (Meijer *et al*, 2015). Factors like farmers' perceptions of the cultural and policy restrictions on tree felling on their own land were found to be the most important socio-psychological factors influencing the decision to grow trees (Sood and Mitchell, 2004). Gender is also another factor that determines agroforestry tree planting.

Poverty could also be another reason that encourages reduced tree cover in Kesses and Kapseret. A research conducted in Malawi suggested that poverty is an important limiting factor when it comes to agroforestry tree planting (Walker, 2004). These findings are also supported by other studies for example, Jerneck and Olsson (2014) who found out that agroforestry fails to be taken up by the 'poorest of the poor', whose main priority is to get food on the table, and who cannot afford too much risktaking by investing time and labour in new technologies which have uncertain benefits in the long term. In contrast, farmers who enjoy higher levels of food security are more likely to be 'opportunity seekers' and might be more inclined to venture into agroforestry (Jerneck & Olsson, 2014).

# Tree species diversity and its influenced on availability and utilization of agroforestry trees

Out of the total of 31 tree species identified, Eucalyptus grandis, is the most preferred tree species followed by Cupressus lusitanica. These two trees were mostly grown on the borders of farms may be because of their low canopy structure. This is supported by a study carried out by Ibrahim et al, (2011) in Mymensingh, Bangladesh where people in the study area did not want to plant trees in their crop fields due to its wide spread canopy, but planted Eucalyptus trees for its minimum canopy structure on the border of their land. A similar research was done by Belali (2011) in the Narayangonj district where he observed a total of 78 plant species of which the dominant species was Eucalyptus, while Shabuj et al, (2010) whose study was done in the Natore district reported that Eucalyptus was dominant. This shows that Eucalyptus is one of the most preferred agroforestry tree species maybe because of its multiple uses including timber, fuelwood, mint, charcoal, shade, and also because of its fast growth. Eucalyptus tree species have a high water and nutrients consumption rates. Planting of Eucalyptus however, alters the hydrological cycles and depletes nutrients in the soil (Munslow et al, 1988). The presence of Grevillea robusta was also significant with 62.3% of the households having grown the tree. This could be attributed to its first growth and its ability to improve degraded soils.

### 5.2.2. Tree Accessibility for Use

Availability of agroforestry trees was supported by the 93.9% of the respondents at Availability may not necessarily mean that the tree can be harvested for use. There may be reasons that may not allow the utilization of the agroforestry tree. These findings were in line with the assertions of Simons and Leakey (2004) who stated that trees can exist in the farm but are not available for use by the farmer due to existing government policies or cultural restrictions, and probably other reasons. The results also in line with those of Arnold and Dewees, (1998) who stated that even though there may be well known regulations on the utilization of various tree species, local institutions may lack the capacity to implement regulations on utilization of trees due to insecurity or the general laxity by government, and there is a need to build capacity to implement tree regulations and popularize them at various levels. Findings further indicated that tree species available for use included *Eucalyptus grandis, Cupressus lusitanica, Acacia meansii, Pinus patula, Grevillea robusta and Juniperus procera*  among others. Results also showed that Blue gum was the most preferred tree species. This study therefore looked at availability from two perspectives namely, if not well regulated, availability may also lead to over-exploitation or underutilization of the agroforestry trees.

### 5.3. Utilization of agroforestry trees

Findings on utilization of agroforestry trees in Kesses and Kapseret sub counties show that trees are used by farmers for various reasons among them as a source of income for purchased products followed by trees as a source of fuel wood and timber. Least of all is the provision of fodder for livestock. These findings are also supported by Leakey (2004) who states that utilization of agroforestry trees is the extent to which the farmers are using the agroforestry tree resource. Simons (1996) also states that the concept of utilization of agroforestry trees has been broadened to emphasize on it being a farmer-driven and market-led process that takes a participatory approach to involve local communities.

As soil improving agents, agroforestry trees have been shown to positively alter the soil-crop environment by improving soil aggregation, enhancing water infiltration and water holding capacity which reduces water runoff and soil erosion and thus contribute to reduction of the effects of droughts in soils under trees (Phiri *et al*, 2003). The contribution of trees to soil improvement is one of the major assets of agroforestry. Some evidence on the effects of trees on soils comes from comparing soil properties under canopy of individual trees with those in the surroundings without tree cover (Young 1997). This argument is also supported by a study conducted in Europe which showed that growing trees and crops in agroforestry systems generated a higher value of ecosystem services than growing them separately (Graves *et al*, 2007).

While the actual and potential benefits of agroforestry have been well documented in several parts of the world, it is important to note that agroforestry is not a total panacea against food insecurity and environmental degradation (FAO 2013). Utilization of agroforestry trees in Kesses and Kapseret was found to be hampered by a number of things which includes Government bans on species like *Juniperus procera*, this reduced the rate at which farmers plant this particular species because they can't utilize it. They would rather plant species like *Eucalyptus grandis*,

*Cupressus lusitanica* or *Grevillea robusta* which they can harvest and utilize. In most cases land use rights affected utilization of various agroforestry trees in the study area.

Gender played a significant role where culturally trees belonged to the husbands and women do not own trees and thus cannot use them as was the case according to Rocheleau and Edmunds (1997). Sorghum (*Sorghum bicolor*) production in 15 transect blocks, each with a Sheanut (*Vitellaria paradoxa*) tree at each end, was evaluated on-farm in a village of southern Burkina Faso in a season of below-average rainfall. Most farmers were very protective of the shea trees on their farmlands, indicating the strength of the incentives these trees provided. In contrast, the income from locust bean was almost non-existent, which is not surprising as most households had restricted rights to access and use of these trees even on their own farmlands (Kater *et al*, 1992; Kessler 1992; Boffa *et al*, 2000).

Agroforestry is often subject to policy conflicts and omissions, creating gaps or adverse incentives that work against its development. In addition, when policies are restricted to exclusively sectoral bureaucratic regulations, mistrust between farmers and decision-makers is the result (FAO 2013). This usually creates confusion among the law enforcement agencies and Extension officers. In Kesses and Kapseret, corruption was a major element that prevented the officer's from performing their duties. Kenya Forest Service Rangers would focus much in gazetted forest lands while taking bribes from farmers to let them misuse agroforestry trees that are regulated whereas the Kenya Police officers would focus on traffic and other crimes and take bribes from the farmers and let them scot free regarding tree regulations as a preserve of KFS rangers. In many countries, in principle, agroforestry is regarded as belonging to "all sectors", but in practice, it belongs to none and rarely occupies a special line in a government body nor has its own policy space. It falls between the agriculture, forestry and environment departments, with no institution taking a lead role in the advancement of agroforestry or its integration (FAO 2013).

There is therefore need to build capacity for institutions handling agroforestry tree regulations and agroforestry matters in general. Policies as drivers are mainly to create a favourable economic and institutional environment, in which private local actions can be carried out without significant restrictions. In all places where the legal

framework is weak or poorly implemented, it is more attractive to continue illegal practices on trees.

# 5.4. Socio-economic factors that influence the availability and utilization of agroforestry trees

According to study results, socio-economic factors that influence the availability and utilization of agroforestry trees in Kesses and Kapseret Sub-counties include level of education, availability of labour, household security, land and tree tenure, farm size, access to market and availability of information and training. Ideally, agroforestry trees serve to improve the resilience of farmers and increase their household income through the harvesting of diverse products at different times of the year. It also brings job opportunities from the processing of tree products, expanding the economic benefits to rural communities and national economies (FAO 2013).

### 5.4.1. Land Tenure

Household security, affects domestication of agroforestry trees, land tenure is an important factor in planting, managing and utilization of agroforestry tree species, Security of tenure over the land cultivated stimulates the farmers' commitment to protect and develop the area owned, land area influences farm income and agroforestry systems can produce cash income through marketing of tree products (Speranza et al, 2008). Pattanayak et al, (2003) identified tenure security and extension support as two of the most important determinates of increased agroforestry practice. In this study, land and tree tenure were found to have direct influence on availability and use of agroforestry tree species within the study area. All the respondents (100%) believe that land tenure has direct effect on agroforestry tree utilization. Land tenure insecurity has long been hypothesized as a barrier to wider agroforestry uptake, though there are few studies that have been able to demonstrate a definitive link between improved tenure security and changing agroforestry practices (Arnot et al, 2011). To date, no clear consensus has emerged from empirical studies across sub-Saharan Africa on whether and how stronger land tenure security may, in general, incentivize farmer decision-making and pursuit of different land investment strategies on their farms (Place 2009).

A study carried out in Maragoli, Western Kenya observed that traditional land tenure and ownership rights were based on male patrilineage. Land ownership and transfer through inheritance are customarily almost exclusively on an individual male tenure, which hardly gave provision to women's access and permanent ownership rights. In this respect, men influenced decisions relating to land allocation for tree planting and utilization (Ekisa 2010). Fortmann (1985) argues that the landowners have the right to the fruits which the tenants could harvest for personal use, but never for sale. Without the landlord's permission they could not fell certain trees. Therefore in such a system, sustainable management of agroforestry trees may be difficult. With these arguments and believe by 100% of the respondents, it is therefore in order to say that land and tree tenure has a direct influence on the level at which farmers utilize the trees on their farms in Kesses and Kapseret.

### 5.4.2. Level of Education

A number of studies have shown that the level of education has a direct impact on the farmer's practice of agroforestry. This consequently impacts on level of utilization of agroforestry trees. Although Bankole & Oludayo (2012) revealed that despite the low level of education which could hinder the level of utilization of the agroforestry practices, personal characteristics such as gender and age among others play a vital role. Study results also shows that there is no significant relationship between the level of education and the awareness of agroforestry does not depend on whether a person acquires formal education or not. This shows that personal characteristics may play vital role in the awareness about the agroforestry just like those that were able to interpret pictorial agroforestry without formal education. This is also supported by Olujide and Oladele (2011).

The results of this study found out that 89.5% of respondents have various levels of education ranging from adult education, primary education, secondary education and post-secondary education while 57.9% of respondents believed that level of education has a direct impact of utilization of agroforestry trees. This implies that the respondents can adopt most improved agroforestry technologies due to their enhanced ability to acquire technical knowledge. Besides, farmers who have some level of education respondents readily to improved technology, such as application of fertilizers, use of pesticides and improved planting materials thus increasing their productivity.

According to Amaza and Tashikalma (2003), the literacy level of farmers is important as it determines the rate of adoption of improved technology for increased productivity. Adekunle (2009) points out that the level of education of farmers will directly affect their ability to adapt to change and to accept new ideas. Oino and Mugure (2013) examined the level of education against the number of trees and found that there is a strong relationship between education level of the household head and tree planting. Therefore, a strong evidence that number of trees is related to household head level of education. They found that majority of the farmers with less than 10 trees had low level of formal education, while those with more than 30 trees had higher. This therefore gives a strong indication that the level of education plays a key role in tree planting and at the same time the level of utilization.

### 5.4.3. Gender

Gender plays a significant role in the practice of agroforestry (Ipara, 1992). According to Ipara (1992), the roles of men and women in planting tree species are distinct. Women in Kakamega, western Kenya are not allowed to plant trees due to cultural beliefs, for example a belief that "if a woman plants a tree, she will become barren". Women are constrained by taboos and beliefs (Ipara 1992). In Kesses and Kapseret, 62.3% of the respondents were females contrary to a study conducted in Vietnam which found that female headed households had fewer tree species on their farms (Catacutan and Naz, 2015). Female headed households also suffer more from labour shortages and heavier activities because these households are smaller and their households have fewer working - age members (FAO 2013).

### 5.4.4. Labour

Availability of labour and its cost will affect a farmer's decision to plant or utilize agroforestry trees, or generally adopt a particular agroforestry system. Some agroforestry practices such as alley cropping are considered as labour intensive and therefore more difficult to adopt (Glover *et al*, 2013). 57.9% of the respondents believed that labour availability has a direct effect on tree planting and utilization. This study finding showed a wide variation in distribution of respondents over different age groups. This implies that there is a good source of labour in the two sub counties of Kesses and Kapseret. The findings showed more respondents above the age of 25 years and that may be an explanation that there are more adult members in

the households and hence means that more quality labour would be available for carrying out farming activities and the practice of agroforestry would not pose any problem. This is in agreement with the findings of Villano and Fleming (2004). Indeed, it supports the findings of Ajayi *et al*, (2003) who states that age is a factor that has been extensively considered as a socio-economic factor influencing the practice of agroforestry.

### 5.4.5. Farm Size

When the farm size is large farmers tend to adopt agroforestry technologies more easily and vice versa. Substantial efforts are required to domesticate new and underutilized tree species, to increase their cultivation on smallholder farms, and to develop market infrastructures. 96.5% of farmers in Kesses and Kapseret believe that farm size has direct implications on utilization of agroforestry tree species. A lot of studies have found a direct relationship between land, labour and capital. A study conducted in Ainabkoi, Uasin Gishu County by Busienei (1991) revealed that there were competing uses of land, labor and capital. This was due to the fact that farmers in the area use most of their farms for subsistence farming and non-perennial cash crops such as wheat, and maize. In this view therefore, most invested the available resources into crop farming sidelining tree planting. The same author proceeds to say that coincidence of tree planting with the time when the agricultural crop farming had the highest pressure on labor demand was another miscalculation by the farmers. Another study observed that there is a strong relationship between size of land and the number of trees planted on the farm. The relationship showed a strong evidence that number of trees is related to size of land (Oino and Mugure, 2013).

This study found an average of 1.5 acres as the land holding by the farmers in Kesses and Kapseret, which concurs with the study by Busienei (1991) that tree domestication will be competing with subsistence farming.

### 5.4.6. Information and Training

Farmers need more information and training for agroforestry relative to other agricultural activities. Extension strategies, including field schools, exchange visits and farmer training, are effective ways of disseminating agroforestry information. The extent of general smallholder farmer extension services is declining (Kiptot and Franzel, 2014). The study by Busienei (1991) concluded that lack of information in

agroforestry was a bottleneck to tree planting. The author argued further that, agricultural extension officers concentrated on crops and animal production, while on the other hand, forest extension officers embarked on tree planting activities only.

The above argument brings to our attention the fact that, no extension agent is fully equipped with technical knowledge on agroforestry components. Ipara, (1992) observed that poor extension services with respect to the train and visit method coupled with understaffing were bottlenecks to agroforestry technology adoption by women in Vihiga division. The same was revealed by ICRAF (1992) who argued that extension services training are centered on crop based curriculum, and many agricultural extension workers are not familiar with trees and shrub species that could fit in an agroforestry trees with respect to their vernacular names, ecology, propagation, management and uses. On the other hand, forestry extension workers tend to view tree species from a purely "forestry" point of view, and neglect the needs and constraints identified by farmers.

Most of the respondents cited faulty extension services, with inadequate follow up visits or insufficient time for training and advice. This was also observed by Bueno (1978). 80.7% of the farmers in Kesses and Kapseret Sub counties believe that there is a direct influence of extension services on utilization of agroforestry trees as recommended by Oino and Mugure (2013) who stated that there is a need for the government and other development agencies to intervene by providing information and training to farmers who are ignorant of the benefits of engaging in agroforestry farming.

### 5.4.7. Access to Markets

Kumar's (2006) review study of Asian agroforestry argues that in order for agroforestry to be a viable livelihood option in many parts of Asia, there is need for institutionalized channels of support to market access. Market assessment and strategic marketing of agroforestry products is essential for agroforestry enterprise success (Shamsuddin and Mehdi, 2003). Looking for a market only in times of surplus is problematic (FAO, 2005). For many agroforestry tree products, markets are poorly structured and coordinated (Roshetko *et al*, 2007). According to this study, 62.3% of farmers believe that access to reliable market for agroforestry tree products

directly affects its utilization. Poor, unstructured markets results in low and unstable returns to farmers and high prices for buyers of tree foods, which limits their consumption.

Problems often cited by producers include the absence of a collective bargaining system, poor transport infrastructure, and the involvement of multiple intermediaries in the supply chain, all of which act to reduce farm prices. All these affects the level of utilization of agroforestry tree species. Roshetko *et al*, (2002), hypothesises that commercial opportunities exist for farm communities to transform their traditional agroforestry systems towards market orientation. Traditional management approach produces small quantities of many products primarily for household consumption with limited market sales. Roshetko *et al*, (2002) states that replicable and efficient extension approaches should be designed to reach motivated and innovative farmers who are committed to improving their incomes by increasing the production and market access for their agroforestry products. This study therefore found that poor and unstructured markets have a direct effect on availability and utilization of agroforestry products.

### 5.5. Effects of socio-economic factors on agroforestry trees

Correlations between availability, utilization and socio-economic factors using Pearson's coefficient of correlation showed significant positive relationships at 99% level of confidence, showed that 1% change in availability of agroforestry trees leads to 87.7% change in the effects of Socio-economic factors, while 1% change in utilization of agroforestry trees leads to 85.4% change in the effects of socio-economic factors hence indicating that availability of agroforestry trees has a higher level of association with the effects of socio-economic factors (87.7%) than with their utilization (78.6%).

### **CHAPTER SIX**

### **CONCLUSIONS AND RECOMMENDATIONS**

### 6.1. Conclusions

This study makes the following Conclussions;

- (i). In Kesses and Kapseret Sub Counties, trees were available on the farms for use. Despite this, factors like existing government policies, cultural restrictions and lack of capacity by relevant government institutions to enforce the law on utilization of agroforestry trees were a constraint to respondents' use of trees.
- (ii).On utilization of agroforestry trees in Kesses and Kapseret Sub Counties, trees are used by farmers for fodder for livestock, timber and fuel wood. Agroforestry trees also act as a substitute income for purchased products, agroforestry trees increase income thus alleviating poverty and agroforestry trees are used as fertilizers' by farmers.
- (iii). Level of education, availability of labour, household security, land and tree tenure, farm size, access to market and availability of information and training are socio-economic factors that influence the availability and utilization of agroforestry trees in Kesses and Kapseret Sub Counties.
- (iv). Various socio-economic factors among them gender, level of education and land tenure hinder accessibility to management and use of agroforestry trees. Gender plays different roles in a community and hinders the management and utilization of agroforestry trees. Level of education whether formal or informal, leads to change in knowledge. Management skills and extension services of agroforestry trees affects the manner in which agroforestry trees are managed and utilized. Household security and Land tenure are important factors in planting, management and utilization of agroforestry tree species. Security of tenure over land cultivated stimulates the farmers' commitment to protect and develop the area owned, Land area influence farm income and agroforestry systems produces cash income through marketing of tree products.

### 6.2. Recommendations

#### 6.2.1. Recommendations for management/Farmers

i. There is need for promotion of appropriate agroforestry technologies in Kesses and Kapseret sub counties to increase agroforestry production and raise farmers' income. There should also be efforts to continuously encourage farmers to get involved in agroforestry activities.

- ii. Communities should be empowered to recognize and tackle socio-economic factors that influence participation of farmers in agroforestry practices, hence influencing the availability and utilization of agroforestry trees. This would ensure successful local involvement.
- iii. There is need for agroforestry to be part of integrated rural development programme to meet more of the farmers' basic needs than it presently does.
- iv. Technical assistance is also needed to facilitate the spread of agroforestry practices. Adequate information is required to keep farmers abreast of current trends and development in the practices of agroforestry.
- v. Provision of economic incentives by the Forest Service to farmers participating in agroforestry practices should be considered.
- vi. Farmers should be encouraged to venture into agroforestry by relevant government agencies so that they can benefit from improved crop yields and additional income from sales of tree products.
- vii. The development of agroforestry policy should not be confined to the agricultural or forest sectors to have a place of its own. Required reforms should include targeting tree and land tenure and how farmers obtain the trees they plant, and the recognition of agroforestry as an investment option. This therefore calls for reforming unfavourable regulations, legal restrictions and restrictive financial mechanisms that inhibit the practice of agroforestry; clarifying land-use policy goals and regulations; elaborating on new policies that acknowledge the role of trees on farms in development; and strengthening farmer access to markets for tree products.

### 6.2.2. Recommendations for further Research.

Future research should focus on verifying the implications of the dimensions developed in this study, and also enhance the generalizability of the findings by undertaking similar studies in other counties in Kenya. The current study only looked at the state of agroforestry at a point in time in Kesses and Kapseret Sub counties. Further studies focusing on the types of tree species grown in Kesses and Kapseret Sub counties over a longer period of time and their effect on the availability and use should be done.

#### REFERENCES

- Adekunle, V. A. (2009). Contributions of agroforestry practice in Ondo State, Nigeria, to environmental sustainability and sustainable agricultural production. Afrika Focus -Volume 22, Nr. 2, 2009 -pp. 27-40
- Agarwal, B., Jamnadass, R., Kleinschmit, D., McMullin, S., Neufeldt, H., Parrotta, J. A., & Sunderland, T., (2015). Introduction: Forests, Trees and Landscapes for Food Security and Nutrition. In B. Vira, S. Mansourian, C. Wildburger, B. Vira, C. Wildburger, & S. Mansourian (Eds.), *Forests and Food: Addressing Hunger and Nutrition Across Sustainable Landscapes* (1st ed., pp. 9–28). Open Book Publishers. Retrieved from http://www.jstor.org
- Ajayi, O. C., Franzel, S., Kuntashula, E., & Kwesiga, F. (2003). Adoption of improved fallow technology for soil fertility management in Zambia: Empirical studies and emerging issues. *Agroforestry Systems* 59 (3):317-326.
- Amaza, P.S., Tashikalma, A.K. (2003). Technical Efficiency in Groundnut Production in Adamawa State. Niger. J. Arid Agric., Fac. Agric., 13: 127 – 131.
- Arnold, M., & Dewees, P. (1998). Rethinking Approaches to Tree Management by Farmers. Natural Resource Perspectives 26. Overseas Development Institute, London.
- Arnold, M., Powell, B., Shanley, P., Sunderland, T., (2011). Forests, biodiversity and food security. *International Forestry Review* 13 (3) 259–264.
- Arnot, C.D., Luckert, M.K., & Boxall, P.C. (2011). "What is tenure security? Conceptual implications for empirical analysis." *Land Economics* 87(2):297-311.
- Bankole, O. M., & Oludayo, B. S. (2012). Internet Use among Undergraduate Students of Olabisi Onabanjo University, Ago Iwoye, Nigeria. Library Philosophy and Practice (e-journal). Paper 812.
- Beech, & Mervyn, W. H. (1913). "The Sacred Fig-Tree of the A-Kikuyu of East Africa". Man.13: 4-6.
- Beentje, H.J. (1994). Kenya Trees, Shrubs and Lianas. National Museums of Kenya, Nairobi.
- Belali, (2011). Species diversity and agroforestry systems practiced in the homestead area of Sonargaon upazila of Narayanganj District. M.S. Thesis. Department of Agroforestry B.A.U. Mymensingh.
- Blaikie, P. (1989). Access, control and use of resources in African agriculture, International African Institute 1989. Published online: 07 December 2011. DOI: http://dx.doi.org/10.2307/1160761
- Boffa, J. M., Taonda, S. J. B., Dickey, J. B., Knudson D. M., (2000). Field-scale influence of karité (Vitellaria paradoxa) on sorghum production in the Sudan zone of Burkina Faso. *Agroforestry Systems*, 49 (2): 153-175

- Bradley, P.N., & Kuyper, J.B.H., (1985). *Woody biomass survey of Kakamega district*. Kenya Woodfuel Development Programme Working Paper No. 9. The Beijer Institute, Nairobi, Kenya.
- Bueno, B. P. (1978). Communication and socio-economic factors in the tree planting campaign of Batangas. *Sylva tropical Forestry Research*.
- Bugayong, L. A. (2003). Socioeconomic and Environmental Benefits of Agroforestry Practices in a Community-based Forest Management Site in the Philippines. (Paper Presented at the International Conference on Rural Livelihoods, Forests and Biodiversity 19-23 May 2003, Bonn, Germany).
- Busienei, R. J. (1991). The potential of women's participation in agroforestry in Ainabukoi division, Uasin Gishu District. M.Phil. thesis, Moi University. (Unpublished).
- Carney, D. (ed.) (1998). Sustainable Rural Livelihoods: What contribution can we make? London: *Department for International Development*.
- Catacutan, D., & Naz, F. (2015). A guide for gender mainstreaming in agroforestry research and development. *ICRAF Vietnam*.
- Cohen, L., and Holiday, M. (1982). *Statistics of Social Science*. London: Harper and Row Publication.
- Colfer, C., Sheil, D., Kishi, M., (2008). Human Health and Forests: A Global Overview of Issues, *Practice and Policy. Earthscan, London, UK*.
- Creswell, J. (2003). Research design: Qualitative, quantitative and mixed methods approaches (2nd ed.). *Thousand Oaks, CA: SAGE Publications*
- Cromwell, E., & Slater, R. (2004), 'Food Security and Social Protection', September 2004, ODI, London.
- Current, D., & Scherr, S. (1995). Farmer costs and benefits from agroforestry and farm forestry projects in Central America and the Caribbean: implications for policy. *Agroforestry Systems*.
- DFID. (1999). Sustainable Livelihoods guidance sheets. Department for International Development, UK.
- Ekisa. G.T. (2010). Socio-economic and Cultural Aspects for Community Participation in Afforestation and Agroforestry Programmes: A Case Study of Teso District, Kenya. Moi University, School of Environmental Studies. Retrieved from; www.forestrynepal.org
- FAO. (2005). Realizing the Economic Benefits of Agroforestry: experiences, lessons and challenges in State of the World's Forests, 2005, pp 88-95, FAO, Rome, Italy.
- FAO. (2011). Forests and poverty reduction. Available at: www.fao.org

- FAO. (2013). Advancing Agroforestry on the Policy Agenda: A guide for decision-makers, by Buttoud, G. in collaboration with Ajayi, O., Detlefsen, G., Place F., & Torquebiau, E. Agroforestry Working Paper no. 1. Food and Agriculture Organization of the United Nations. FAO, Rome. 37 pp.
- FAO. 2014. Food security Indicators. FAO Statistics website (available at http://www.fao.org/economic/ess/ess-fs/ess-fadata/ it/#.U4cSb3J\_s1I).
- Fortmann, L. (1985). *The Tree Tenure Factor in Agroforestry with Particular*. Reference to Africa. *Agroforestry Systems* 2(4): 229-251.
- Franzel, S., Denning, G.L., Lilleso, J.P.B., and Mercado, A.R. (2003). Scaling up impact of agroforestry: Lessons from three sites in Africa and Asia. *Agrofor. Systems* 61-62; 329-344.
- Franzel, S., Phiri, D., and Kwesiga, F. (2002). Assessing the adoption potential of improved fallows in eastern Zambia. In: Franzel, S. and Scherr, S.J, eds. Trees on the farm: assessing the adoption potential of agroforestry practices in Africa. Wallingford: *CAB International*. p. 37-64.
- Garrity, D. (2004). World agroforestry and the achievement of the Millennium Development Goals. *Agroforestry Systems* 61: 5–17.
- Glover, E. K. (2011). Land Tenure and Resource Management in the Greater Horn of Africa Region. *Horn of Africa Journal*. 1(1).
- Glover, E. K., Ahmed, H. B., Glover, M. K. (2013). Analysis of Socio-Economic Conditions Influencing Adoption of Agroforestry Practices. *International Journal of Agriculture and Forestry*, Vol. 3 No. 4, 2013, pp. 178-184. doi: 10.5923/j.ijaf.20130304.09
- Graves, A.R., Burgess, P.J., Palma, J.H.N., Herzog, F., Moreno, G., Bertomeu, M., Dupraz, C., Liagre, F., Keesman, K., van der Werf, W., Koeffeman de Nooy, A., van den Briel, J.P. (2007): Development and application of bio-economic modelling to compare silvoarable, arable, and forestry systems in three European countries. *Ecological Engineering* 29, 434-449.
- Hammett, A.L. (1994). 'Developing community-based market information systems'. In Raintree, J.B., and Francisco H.A. (eds), *Marketing Multipurpose Tree Species in Asia*.
- Hawkins, R., Heemskerk, W., Booth, R., Daane, J., Maatman A., and Adekunle, A. A., (2009). *Integrated Agricultural Research for Development* (IAR4D). A Concept Paper for the Forum for Agricultural Research in Africa (FARA) Sub-Saharan Africa Challenge Programme (SSA CP). FARA, Accra, Ghana. 92 pp.
- IAEA. (2008). Management of agroforestry systems for enhancing resource use efficiency and crop productivity, *IAEA*, *Vienna*, *Austria*.
- Ibrahim, K., Wadud, M.A., Mondol, M.A., Alam, Z., and Rahman, G.M.M. (2011). Impact of Agroforestry Practices on Livelihood Improvement of the Farmers of Char Kalibari Area of Mymensingh, J. Agrofor. Environ. 5 (2): 77-80.

- Ipara, H. I. (1992). Socio-economic factors affecting the participation of women in agroforestry activities in Sabatia division in Vihiga, Kakamega District, Kenya. (Unpublished M.Phil. thesis, Moi University).
- Jamala, G. Y., Shehu, H. E., Yidau, J. J., and Joel, L. (2013). Factors Influencing Adoption of Agro-Forestry among Smallholder Farmers in Toungo, Southeastern, Adamawa State, Nigeria. *IOSR Journal of Environmental Science, Toxicology and Food Technology* (IOSR-JESTFT). http://www.iosrjournals.org
- Jamilu, A., Ammar, H., and Munir, D. G. (2014). *Factors upsetting agroforestry* system in Swat, Pakistan. National University of Sciences and Technology, Rawalpindi, Islamabad, Karachi, Risalpur, Pakistan.
- Jerneck, A., & Olsson, L. (2014). Food first! theorising assets and actors in agroforestry: risk evaders, opportunity seekers and 'the food imperative' in subSaharan Africa. *International Journal of Agricultural Sustainability*, 12(1), 1e22
- Kameri-Mbote, P. (2005). The Land Has Its Owners! Gender Issues in Land Tenure under Customary Law in Kenya. *International Environmental Law Research Centre. Geneva, Switzerland.*
- Kater, L.J.M., Kante, S., & Budelman, A. (1992). Karité (Vitellaria paradoxa) and néré (Parkia biglobosa) associated with crops in South Mali. Agroforestry Systems, 18: 89–105.
- Kessler, J.J. (1992). The influence of karité (Vitellaria paradoxa) and néré (Parkia biglobosa) trees on sorghum production in Burkina Faso. *Agroforestry Systems*, 17: 97–118.
- Kiptot E., and Franzel S. (2011). Gender and agroforestry in Africa: are women participating? ICRAF Occasional Paper No. 13. Nairobi: *World Agroforestry Centre*.
- Kiptot E., and Franzel S. (2014). Voluntarism as an investment in human, social and financial capital: evidence from a farmer-to-farmer extension program in Kenya, *Agriculture and Human Values* 31:231-243.
- Kumar, B.M. (2006), "Agroforestry: the new old paradigm for Asian food security", *Journal of Tropical Agriculture*, Vol. 44 No. 1–2, pp. 1–14.
- Landell-Mills, N. (2002). Marketing Forest Environmental Services Who Benefits, Gatekeeper? Series No. 104. *International Institute for Environment and Development* (IIED), London.
- Leakey, R. R. B., Schreckenberg, K., and Tchoundjeu, Z. (2003). The participatory domestication of West African indigenous fruits. *International Forestry Review* 5.

- Leakey, R.R.B. (2004). Physiology of vegetative reproduction. In: Burley, J. Evans, J. and Youngquist, J.A. (eds.), *Encyclopaedia of Forest Sciences, Academic Press, London, UK*.
- Masozera, M.K., and Alavalapati J.R.R. (2004). Forest dependency and its implications for protected areas management: A case study from the Nyungwe Forest Reserve, Rwanda. *Scandinavian Journal of Forest Research* 19: 85-92.
- Mauambeta, D. D. C., Chitedze, D., Mumba, R., & Gama, S. (2010). Status of forests and tree management in Malawi. A position paper prepared for the Coordination Union for Rehabilitation of the Environment (CURE).
- Meijer, S. S., Catacutan, D., Ajayi, O. C., Sileshi, G. W., & Nieuwenhuis, M. (2015). The role of knowledge, attitudes and perceptions in the uptake of agricultural and agroforestry innovations among smallholder farmers in sub-Saharan Africa. *International Journal of Agricultural Sustainability*, 13(1), 40e54. http://dx.doi.org/10.1080/14735903.2014.912493
- Meijer, S. S., Sileshi, G. W., Kundhlande, G., Catacutan, D., & Nieuwenhuis, M. (2015). The role of gender and kinship structure in household decision-making for agriculture and tree planting in Malawi. *Journal of Gender, Agriculture and Food Security*, 1(1), 51e72
- Meurant, G. (1991). Advances in Agronomy, Volume 45. Academic Press, San Diego California 92101
- Mugenda, O. M., & Mugenda, A. G. (2003). Research methods: Quantitative and qualitative Approaches. Nairobi: *African Centre for Technology Studies*.
- Muhammad, I. K. (2011). Journal of Educational Research (Vol.14 No.1) 2011 Dept of Education Iub, Pakistan.
- Munslow B., et al, 1988 The Fuelwood Trap: a Study of the SADCC Region ISBN 1-85383- 007-0 Earthscan Publicabons Lld, 3 Endsleigh Street, London WC1H ODD UK
- Nair, P. K. R. (1993). An introduction to agroforestry. Kluwer academic publishers.
- NRI. (2002). Identification and Formulation Study for Support for Priority Agricultural Research and Dissemination to contribute to PMA. *Report to EU/Uganda*.
- Ntakyo, P.R., Mugisha, J., & Elepu, G. (2013). Socio-Economic Factors Affecting Apple Production in Southwestern Uganda. *African Crop Science Society*. *Uganda*.
- Nuga, B.O., & Iheanacho, C.O. (2011). Application of Agroforestry Practice in soil conservation and Erosion Control: In book reading in forestry, wildlife management and fisheries. Vol2 Pp 316-337
- Oino, P., & Mugure, A. (2013). Farmer-oriented factors that influence adoption of agroforestry practices in Kenya: Experiences from Nambale District, Busia County. *International Journal of Science and Research* 2(4):450–456.

- Olujide, M. G., & Oladele, O.I. (2011). Farmers' Knowledge of Pictorial Information on Agroforestry Practices in Oyo State, Nigeria. *The Journal of Animal & Plant Sciences*.
- Pattanayak, S. K., Mercer, D. E., Sills, E., & Yang, J. (2003). Taking stock of agroforestry adoption studies. Agroforestry Systems, 57, 173–186.
- Phiri, E., Verplancke, H., Kwesiga, F., Mafongoya, P. (2003). Water Balance and Maize Yield following Sesbania sesban Fallow in eastern Zambia. Agroforestry systems 59(3): 197-205.
- Place, F. (1995). The role of land and tree tenure on the adoption of agroforestry technologies in Zambia, Burundi, Uganda and Malawi: *a summary and synthesis*. Madison, USA, Land Tenure Center, University of Wisconsin.
- Place, F. (2009). Land Tenure and Agricultural Productivity in Africa: A Comparative Analysis of the Economics Literature and Recent Policy Strategies and Reforms. *World Development*, 37, 1326–1336.
- Place, F., Franzel, S., DeWolf, J., Rommelse, R., Kwesiga, F., Niang, A., & Jama, B. (2002). Agroforestry for soil fertility replenishment: evidence on adoption processes in Kenya and Zambia. In Barrett, C.B., Place, F., & Aboud, A.A. (eds). *Natural resources management in African agriculture: understanding and improving current practices*, pp. 155–168. Wallingford, UK, CABI.
- Place, F., Franzel, S., Noordin, Q., & Jama, B. (2004). Improved fallows in Kenya: history, farmer practice, and impacts. Environment and Production Technology Division Discussion Paper No. 115. Washington, DC, International Food Policy Research Institute.
- Predo, C. (2002). Bioeconomic Modeling of Alternatives Land Uses for Grasslands Areas and Farmers' Tree-Growing Decisions in Misamis Oriental, Philippines, Ph.D. Dissertation, Los Baños, Laguna, Philippines. University of the Philippines at Los Baños. Proceedings of an International Workshop, Baguio City, Philippines, (1993). Winrock International. Bangkok, Thailand.
- Ramadhani, T., Otsyina, R., & Franzel, S. (2002). Improving household incomes and reducing deforestation; the example of rotational woodlots in Tabora District, Tanzania. *Agriculture, Ecosystem and the Environment*, 89(3): 227–237.
- Rocheleau, D., and Edmunds, D. (1997). Women, Men and Trees: Gender, Power and Property in Forest and Agrarian Landscapes. World Development 25 (8): 1351-1371.
- Roshetko, J. M., Nugraha, E., Tukan, J.C.M., Manurung G., Fay, C., and Van Noordwijk M. (2002). *Agroforestry for Livelihood Enhancement and Enterprise Development*, ICRAF and Winrock International.
- Safa, M. S. (2005). Socio-Economic Factors Affecting the Income of Small-scale Agroforestry Farms in Hill Country Areas in Yemen: A Comparison of OLS and WLS Determinants, University Putra Malaysia.

- Sanchez, P.A., and Swaminathan M.S. (2005). Hunger in Africa: the link between unhealthy people and unhealthy soils. *The Lancet*. 365: 442-444.
- Scherr, S.J. (1999). 'The economic context for agroforestry development: evidence from Central America and the Caribbean', *Outlook on Agriculture* 28(3).
- Scherr, S.J., & Müller, E.U. (1991) Technology Impact evaluation in agroforestry projects. *Agroforestry Systems* 13, 235–257.
- Segnon, A., Achigan-Dako, E., Gaoue, O., & Ahanchédé, A. (2015). Farmer's knowledge and perception of diversified farming systems in sub-humid and Semi-Arid areas in Benin. Sustainability, 7(6), 6573–6592. doi:10.3390/su7066573
- Shabuj, M.B.H., Wadud, M.A., Sharif, M.O., Khan T.A., and Mandol M.A. (2010). Homestead Agroforestry Systems Practiced by the farmers of Natore district. J. *Agrofor. Environ.*, 4(2): 133-136.
- Shamsuddin, A.K.M., and Mehdi, S.A. (2003), "Concept note on expectations, experiences and priorities for afforestation and reforestation under the clean development mechanism (CDM)", Paper presented at the regional workshop on forests and climate change: preparing for decisions on land use & forestry at COP 9, 16 – 17 October 2003. Traders Hotel, Manila, Philippines.
- Shepherd K, D., and Soule M. J. (1998). *Soil fertility management in west Kenya*. Agriculture, ecosystems and environment.
- Simons A.J., and Leakey R.R.B. (2004). Tree domestication in tropical agroforestry. *Agroforest. Systems.* 61: 167–181.
- Simons, A.J. (1996). ICRAF's strategy for domestication of indigenous tree species. Pp. 8–22, in: Leakey, R.R.B., Temu, A.B., Melnyk, M., & Vantomme, P., (eds) Domestication and Commercialization of Non-Timber Forest Products in Agroforestry Systems, Non-Wood Forest Products. Food and Agriculture Organization of the United Nations, Rome, Italy.
- Sood, K. K., & Mitchell, C. P. (2004). Do socio-psychological factors matter in agroforestry planning? Lessons from smallholder traditional agroforestry systems. SmallScale Forestry, 3(2), 239e255. http://dx.doi.org/10.1007/s11842-004-0017-y.
- Speranza, I., Kiteme, C., Wiesmann, B. U., (2008): Droughts and famines: the underlying factors and the causal links among agro-pastoral households in semi-arid Makueni district, Kenya, In: *Global Environment Change* 18 (1), 220–233; doi: 10.1016/j.gloenvcha.2007.05.001
- Tadeo, A. (1994). Evaluation of selected ISF projects in Northern Luzon, Philippines: a case of effectiveness, efficiency and equity. Ph.D. Dissertation. UPLB, College, Laguna, Philippines.
- Tchoundjeu, Z., Duguma, B., Fondoun, J-M., & Kengue, J. (1998). Strategy for the domestication of indigenous fruit trees of West Africa: case of Irvingia

gabonensis in southern Cameroon. Cameroon Journal of Biology and Biochemical Sciences.

- Tewari, S. K. (2008). *Farm Forestry: Agroforestry Project.* G.B. Pant University of Agriculture and Technology Pantnagar 263145
- Tresnik, S., & Parente, S. (2007). State of the art of integrated crop management and organic systems in Europe, with particular reference to pest management. Apple production. Pesticides Action Network (PAN) Europe. EC2A 4JX London, United Kingdom
- UN Millennium Project. (2003). "The global challenge: Goals and targets". www.undp.org
- Villano, R., & Fleming, E. (2004). Analysis Of Technical Efficienty In A Rainfed Lowland Rice Environment In Central Luzon Philippines Using A Stochastic Frontier Production Function With A Heteroskedastic Error Structure. University of New England.
- Vinceti, B., Eyzaguirre, P., Johns, T. (2008). *The nutritional role of forest plant foods for rural communities.* In: COLFER, C.J.P. (Ed.), Human health and forests: a global overview of issues, practice and policy. Earthscan, London, UK.
- Vinceti, B., Ickowitz, C., Powell, A. B., Kehlenbeck, K., and Hunter D. (2013). The contribution of forests and trees to sustainable diets. *Sustainability* 5: 4797-4824 http://dx.doi.org/10.3390/su5114797
- Wafuke, S. (2012). Adoption of Agroforestry Technologies Among Small Scale Farmers In Nzoia Location, Lugari District, Kenya.
- Walker, P. (2004). Roots of crisis: historical narratives of tree planting in Malawi. *Historical Geography*, 32, 89e109. M.Phil. thesis, Egerton University. (Unpublished).
- Wessel M. (1996). Agroforestry Ecosystems. Dept. of Forestry, Wageningen University, Wageningen. The Netherlands.
- Young, A. (1997). Agroforestry for soil management. 2nd (edn). CABI Publishing, Wallingford, UK. p 320.
- Zubair, M., Garforth, C. (2006). Farm level tree planting in Pakistan: the role of farmers' perceptions and attitudes. *Agrofor. Syst.*, 66: 217-229.

### **INTERNET**

http://mrunal.org/2014/11/national-agroforestry-policy-2014-salient-featuresbenefits.html#89 http://www.fao.org/3/a-i3182e.pdf http://www.investopedia.com/terms/a/agroforestry.asp#ixzz48X7os4Hp http://www.maphill.com/kenya/rift-valley/uasin-gishu/ http://www.scribd.com/doc/36672705/Kenya-Census-2009

### APPENDICES

<b>APPENDIX I:</b>	Tree species	Available	on far	ms in	Kesses	and	Kapseret Sub	
counties								

	English			No. of Households			Percent	Percent
Species	Common	Local Name (Nandi)	Uses				(%)	(%)
	Name	(i tanui)		Kesses	Kapseret	Kesses	Kapseret	Total
Eucalyptus grandis	Blue Gum	Chebarusyot	Shade tree for	41	55	36.0	48.2	84.2
Encaryprus granais	Dide Guin	Chebalasjot	crops, ornamental,		55	50.0	10.2	01.2
			bee forage, timber					
			fuelwood,					
			charcoal, Edge					
			trees.					
Cuppressus lusitanica	Cypress		Live Fencing,	53	39	46.5	34.2	80.7
			Shade,					
			ornamental,					
			timber, fuelwood,					
			Edge trees.					
Grevillea robusta	Silky Oak	Chepkumiat	Shade tree for	31	40	27.2	35.1	62.3
			crops, ornamental,					
			bee forage, timber					
			fuelwood,					
			charcoal, Edge					
			trees.					
Acacia mearnsii	Wattle tree	Ketitab	Backs,	21	24	18.4	21.1	39.5
		Ulaya	ornamental, bee					
			forage, timber					
			fuelwood,					
			charcoal, Edge					
			trees.					
Olea africana	Olive	Emdit	Furniture,	24	20	21.1	17.5	38.6
			Charcoal, Posts,					
			Windbreaks,					
			Shades,					
			Ornamental, Edge					
A •		<b>G</b> (	trees, Fuelwood,	22	10	10.2	15.0	25.1
Acacia tortilis		Sesyat	Charcoal, Shade,	22	18	19.3	15.8	35.1
			Soil improvement, Posts, Fuelwood.					
Prunus africanum	African Plum	Tendwet	Timber, Charcoal,	15	24	13.2	21.1	34.2
1 тапиз арнсанит		Tenuwet	Posts,	15	24	13.2	21.1	54.2
			Windbreaks,					
			w muoreaks,					

			Shades,					
			Ornamental, Edge					
			trees, Fuelwood,					
Enistration investigation	T a ann a t	Lakwas		21	17	18.4	14.9	33.3
Eriobotrya japonica	Loquat	Lakwas	Fruits, Posts, Bee	21	17	18.4	14.9	33.3
			foraging,					
			ornamental,					
			Fuelwood,					
			windbreaks,					
			Timber, Charcoal,					
Sesbania sesban			Fuelwood,	24	12	21.1	10.5	31.6
			fodder, Nitrogen					
			Fixation, shade,					
			windbreaker,					
Acacia lahai	Red Thorn	Chebitet	Shade, Fencing	13	21	11.4	18.4	29.8
			posts, bee					
			foraging,					
			Charcoal,					
			Fuelwood,					
Fraxinus pennsylvanica	Mexican ash		Charcoal, Timber,	22	9	19.3	7.9	27.2
	tree		Ornamental,					
			Fencing posts,					
			Edge trees,					
Juniperus procera	Pencil	Tarakwet	Fencing Posts,	24	4	21.1	3.5	24.6
	Cedar		Timber,					
			Fuelwood, Shade,					
Casuarina equisetifolia	Whistling		Fencing posts,	8	18	7.0	15.8	22.8
easianna equiserijona	Pine		firewood, erosion	0	10	7.0	15.0	22.0
	Time		prevention,					
			windbreak,					
			Timber, Edge tree.					
					11	0.6	0.6	10.0
Persea americana	Avocado	Avokado	Fruits, Charcoal,	11	11	9.6	9.6	19.3
			Fuelwood,					
			ornamental,					
Citrus Sp	Oranges		Fruits,	7	13	6.1	11.4	17.5
			Fuelwood, Bee					
			foraging, Shade,					
			Windbreaks,					
Pisidium guajava	guava	Maperiat	Fruits, Posts, Bee	4	15	3.5	13.2	16.7
			foraging,					
			ornamental,					
			Fuelwood,					
			windbreaks,					
			Timber, Charcoal,					
Pinus patula	Pine	Chebunduki	Live Fencing,	13	5	11.4	4.4	15.8
*			<i>U</i> ,			1		

			Shade,				T	Γ
			ornamental,					
			timber fuelwood,					
			Edge trees.					
Dombeya goetzenii		Silibuet	Soil	11	7	9.6	6.1	15.8
Domocya goerzenia		Shibuet	improvement,	11	,	2.0	0.1	15.0
			shade, fuelwood,					
			poles, Fencing					
			Posts, Bee					
			foraging, Charcoal.					
	XX7 / 1	<b>T</b>		0		7.0	7.0	14.0
Syzygium guineense	Waterberry	Lamaiywet	Fruits, Charcoal,	8	9	7.0	7.9	14.9
			Fuelwood,					
			ornamental,					
Croton macrostachyus	broad-leaved	Tebeswet	Fuelwood,	7	9	6.1	7.9	14
	croton		charcoal, fence					
			posts, poles, shade					
			tree for crops,					
			wind protection,					
			soil conservation,					
			ornamental, bee					
			forage, edge trees.					
Leucaena leucocephala	white lead		fuelwood,	4	10	3.5	8.8	12.3
	tree		timber, shade and					
			windbreaks, as					
			well as fodder and					
			nitrogen-rich					
			green manure					
Croton megalocarpus	Croton	Masineitet	Fuelwood,	7	6	6.1	5.3	11.4
			charcoal, fence					
			posts, poles, shade					
			tree for crops,					
			wind protection,					
			soil conservation,					
			ornamental, bee					
			forage, edge trees.					
Acacia abyssinica	Umbrella tree	Sertwet	Shade, Fencing	9	4	7.9	3.5	11.4
			posts, bee					
			foraging,					
			Charcoal,					
			Fuelwood,					
Mangifera indica	Mango		Fruits Posts Ree	5	7	44	6.1	10.5
Mangifera indica	Mango		Fruits, Posts, Bee	5	7	4.4	6.1	10.5
Mangifera indica	Mango		Fruits, Posts, Bee foraging, ornamental,	5	7	4.4	6.1	10.5

			Fuelwood,					
			windbreaks,					
			Timber, Charcoal,					
Acacia melanoxilon	Sally wattle	Kanunga	Shade, Posts,	5	4	4.4	3.5	7.9
			bark, Fuelwood,					
			Timber,					
Warburgia ugandensis	Uganda	Sogeet	Medicinal,	4	4	3.5	3.5	7
	greenheart		timber, charcoal,					
			shade,					
Calliandra calothyrsus	Calliandra		fodder, Nitrogen	1	7	0.9	6.1	7
			Fixation, shade,					
			windbreaker,					
			Fuelwood,					
Annona cherimola	Castard Apple	Chesiru	Fruits,	3	4	2.6	3.5	6.1
			Fuelwood, Bee					
			foraging, Shade,					
			Windbreaks,					
Polyscias kikuyuensis	Parasol Tree	Soiyet	Ornamental,	5	0	4.4	0.0	4.4
			Shade, Fuelwood.					
Cordia abyssinica	Sudan Teak	Samutet	Posts, Bee	3	1	2.6	0.9	3.5
			foraging,					
			ornamental,					
			Fuelwood,					
			windbreaks,					
			Timber, Charcoal,					
Spathodea campanulata	African tulip	Sebetaiyat	Posts, Bee	0	3	0.0	2.6	2.6
	Nandi Flame		foraging,					
			ornamental,					
			Fuelwood,					
			windbreaks,					
			Timber, Charcoal,					

## **APPENDIX II: Questionnaire**

Serial number:

	SURVEY QUEST	IONNAIRE
Interviev	wer Name;	
Inte	erviewer numbebate of interview (DD/MM/YYYY)	
Ĺ		
Respond	ndent's name;	
Re	Respondent cell phone number (Record without the init	ial zero);
L	Quality Checks:	
	.1. Edited by Interviewer	.2. Researcher checked
Sub Co	County name;	
	Setting;	
	.1. Urban	.2. Rural
Location	n name;	
1.	conducting research study in this area. I'm conduct Utilization of Agroforestry Trees: Socio-Economic Your answers will be used for research purposes only you willing to take a survey?	us Rotich from University of Eldoret, a Masters student ting a survey on opinions relating to <b>Availability and</b> <b>Perspectives in</b> Kesses and Kapseret Sub Counties. y. There is no right or wrong answer to what I ask. Are
	.1. Yes	.2. No
	SELECTED RESPONDEN	DEMOGRAPHICS
2.	Gender;	.2. Female
	Age; .18 – 24 Years .25 -34 Years Actual age	<ul> <li>.35 – 44 Years</li> <li>.45 + Years</li> </ul>

4. Religion

5.

	. a. Catholic	.f. Muslim
	. b. Catholic Charismatic	.g. Hindu
	. c. Mainstream Protestant (ACK, Methodist, Presbyterian, AIC)	.h. Buddhist
	. d. Evangelical Protestant	.i. No religion
	. e. Other Christian	.j. Other (specify)
Other	(specify) Record other for the question above.	

### 6. Highest level of education **completed**

.1. No formal schooling	.5. Secondary school education
.2. Some primary education	.6. Post-secondary
.3. Primary education	.7. College education
.4. Some secondary education	.8. University education

### 7. Employment Status

.1. Working full-time (About 40Hrs per week)	.6. Housewife taking care of home full time
.2. Working part-time (Less than 40hrs per week)	.7. Student
.3. Casual/piece jobs	.8. Self Employed
.4. Unemployed	.9. Other employed
.5. Unemployed Pensioner	

8. Other (specify) *Record other for the question above*.

### QUESTIONS REALTING TO SOCIO ECONOMIC BENEFITS OF AGROFORESTRY TREE SPECIES

9.	In your opinion, what is the	most serious problem faci	ng you to	day [SINGLE RESPONSE]
	.1. High cost of livin	g		.4. Corruption
	.2. Lack of employm	nent		.5. Climate change related problems
	.3. Poor leadership			.6. Other (Specify)
10.	Other (specify) Record ot	her for the question abov	e.	
11.	(i). Thinking of your welfard feel better, worse or about		you starte	ed using agroforestry tree products; do you
	.1. Better		.4. REF	USED TO ANSWER
	.2. Worse		.5. NO I	REPLY
	.3. About the same			

Γ

12.	(i). Farm Size (Acres)	
	(ii). Who owns the land	
	.1. Husband	.4. Communal
	.2. Wife	.5. Other (Specify)
	.3. Family	
13.	Other (specify) <i>Record other for the question abc</i>	ve.
	(iii). Do you receive extension services?	
	<b>D</b> .1. Yes	.2. No
14.	If Yes (specify the service provider) Record 'YES' to	for the question above.
	.1. NGOs and Private firms	1 4 Faract Department //KES)
		.4. Forest Department (KFS)
	.2. Ministry of Agriculture (MoA)	<ul> <li>.4. Research Institutions (KEFRI, KARI, MU etc)</li> </ul>
		·
QUE	ESTIONS ON THE AVAILABILITY AND O	F UTILIZATION OF TREE
15.	Looking a few years back;	
	a. (i). What can you say about the general tree cov increased, decreased or remained about the same	
	.1. Increased	.3. Remained the same
	.2. Decreased	.4. Other (Specify)
10		
16.	Other (specify) <i>Record other for the question a</i>	bove.
(ii). P	Please explain your answer in Q2. a (i).	
b. (i)	i). What can you say about the tree cover on farms?	Has it increased, decreased or remained about the same'
	.1. Increased	.3. Remained the same
	.2. Decreased	<ul> <li>.4. Other (Specify)</li> </ul>
17	Other (specify) <b>Record other for the question a</b>	
	(ii). Please explain your answer in Q2. b (i).	

	c. (i). What about tree planting? H	las it increased, decrease	d or remained about the	same?
	.1. Increased		.3. Remained the same	
	.2. Decreased		.4. Other (Specify)	
18.	Other (specify) <b>Record other for the</b>	e question above.		
	(ii). Please explain your answer in			
		Q2. 0 (I).		
19.	Are there any cultural restrictions the	hat affect your planting, h	arvesting and using the t	rees in your farm?
	.1. YES	.4. DK [D		
	.2. NO	.5. NR [D	NRO]	
	.3. RTA <b>[DNRO]</b>		-	
20.	If Yes (specify) Record 'YES' for th	e question above.		
21.	Are there any policy restrictions that .1. YES		vesting and using the tre ON'T KNOW	ees in your farm?
	-			
	.2. NO	.5. N	O REPLY	
	.3. REFUSED TO ANSWER			
22.	If Yes (specify) Record 'YES' for the	e question above.		
		-		
23.	How much do you agree or disagre		ments regarding the righ	t to plant or use the
	trees available in your farm? [REA	D OUT STATEMENT]		
24.	What food stuff for consumption d	o you get directly from the	e trees?	
No.	Tree Species	Food Stuff	Volume /	Price per tonn
			Annum	(KShs)

No.	Tree Species	Food Stuff	Volume / Annum	Price per tonne (KShs)

STATEMENT	AGREE	DISAGREE	DON'T KNOW	NR/ RTA
1. Any member of the family can plant trees.				
2. Any member of the family can harvest trees.				
3. Any harvesting of trees require a permit from the government				
4. I have the right to use all the trees within my farm				
5. I benefit from all the trees in my farm				
6. I still have space to plant more trees				
7. I'm willing to plant more trees on my farm				
5. The cultural restrictions are still deep rooted within the community				

25. Please fill the table below

No.	List Kinds of Tree Species Available on Your Farm	Uses per species	Volume of product per annum	Price of Product per Tonne (KShs)	Number of trees on farm
1.		1.			
		2.			
		3.			
		4.			
		5.			
2.		1.			
		2.			
		3.			
		4.			
-		5.			
3.		1.			
		2.			
		3.			
		4.			
		5.			
4.		1.			
		2.			
		3.			
		4.			
-		5.			
5.		1.			
		2. 3.			
		4.			
		5.			
6.		1.			
0.		2.			
		3.			
		4.			
		5.			
7.				-	
/.		1. 2.			
		3.			
		4.			
		5.			
8.		1.			
0.		2.			
		3.			
		4.			
		5.		+	
9.		1.			
J.		2.		+	
		3.		+	
		4.			
		5.			
	1	٦.			